

### **ULTRA LOW VF SCHOTTKY RECTIFIER**

VOLTAGE

## **10 Ampere**

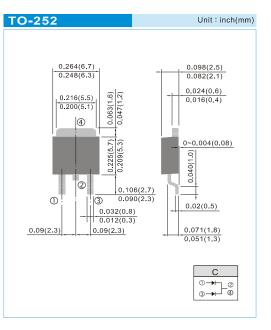
CURRENT

#### **FEATURES**

• Ultra low forward voltage drop, low power loss

60 Volt

- High efficiency operation
- · Lead free in compliance with EU RoHS 2011/65/EU directive
- Green molding compound as per IEC61249 Std. . (Halogen Free)



#### **MECHANICAL DATA**

- · Case: TO-252 molded plastic
- Terminals: Solder plated, solderable per MIL-STD-750, Method 2026
- · Polarity: As marking
- Weight: 0.0104 ounces, 0.297 grams.

#### MAXIMUM RATINGS(TA=25°C unless otherwise noted)

PARAMETER		SYMBOL	VALUE	UNIT
Maximum repetitive peak reverse voltage		Vrrm	60	V
Maximum rms voltage		VRMS	42	V
Maximum dc blocking voltage		VR	60	V
Maximum average forward rectified current	per device per diode	I F(AV)	10 5	А
Peak forward surge current : 8.3ms single half sine-wave superimposed on rated load	per diode	I FSM	80	А
Typical thermal resistance per diode	(Note 1)	Røjc	8	°C/W
Operating junction temperature range		TJ	-55 to + 150	°C
Storage temperature range		Тѕтс	-55 to + 150	°C

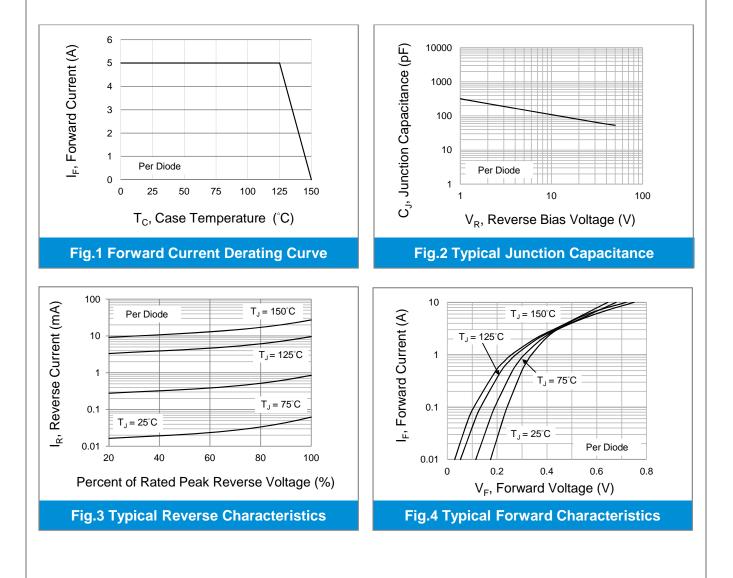
Note : 1. Mounted on 10cm x 10cm x 0.5mm copper pad area



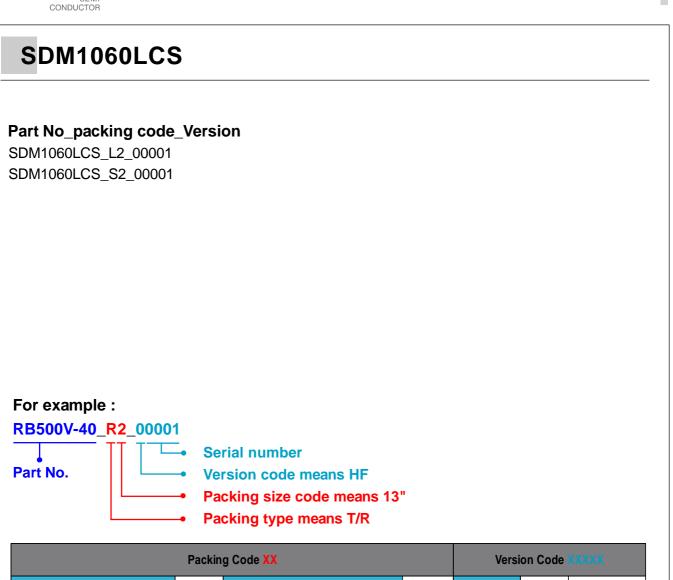
# SDM1060LCS

## ELECTRICAL CHARACTERISTICS(TA=25°C unless otherwise noted)

PARAMETER	SYMBOL	TEST CONDITIONS		MIN.	TYP.	MAX.	UNIT
Breakdown voltage per diode	Vbr	I R=0.5mA		60	-	-	V
Instantaneous forward voltage per diode	VF	F=1A   F=3A   F=5A   F=1A   F=3A	TJ=25°C TJ=125°C	- - - -	0.34 0.44 0.53 0.27 0.42	- - 0.58 - -	V V
Reverse current per diode	IR	V <sub>R</sub> =42V	TJ=25℃	-	35	-	μA
		VR=60V	TJ=25℃ TJ=125℃	-	- 10	210 -	μA mA







Packing Code XX			Version Code XXXXX			
Packing type	1 <sup>st</sup> Code	Packing size code	2 <sup>nd</sup> Code	HF or RoHS	1 <sup>st</sup> Code	2 <sup>nd</sup> ~5 <sup>th</sup> Code
Tape and Ammunition Box (T/B)	A	N/A	0	HF	0	serial number
Tape and Reel (T/R)	R	7"	1	RoHS	1	serial number
Bulk Packing (B/P)	В	13"	2			
Tube Packing (T/P)	т	26mm	X			
Tape and Reel (Right Oriented) (TRR)	S	52mm	Y			
Tape and Reel (Left Oriented) (TRL)	L	PANASERT T/B CATHODE UP (PBCU)	U			
FORMING	F	PANASERT T/B CATHODE DOWN (PBCD)	D			





# Disclaimer

- Reproducing and modifying information of the document is prohibited without permission from Panjit International Inc..
- Panjit International Inc. reserves the rights to make changes of the content herein the document anytime without notification. Please refer to our website for the latest document.
- Panjit International Inc. disclaims any and all liability arising out of the application or use of any product including damages incidentally and consequentially occurred.
- Panjit International Inc. does not assume any and all implied warranties, including warranties of fitness for particular purpose, non-infringement and merchantability.
- Applications shown on the herein document are examples of standard use and operation. Customers are responsible in comprehending the suitable use in particular applications. Panjit International Inc. makes no representation or warranty that such applications will be suitable for the specified use without further testing or modification.
- The products shown herein are not designed and authorized for equipments requiring high level of reliability or relating to human life and for any applications concerning life-saving or life-sustaining, such as medical instruments, transportation equipment, aerospace machinery et cetera. Customers using or selling these products for use in such applications do so at their own risk and agree to fully indemnify Panjit International Inc. for any damages resulting from such improper use or sale.
- Since Panjit uses lot number as the tracking base, please provide the lot number for tracking when complaining.