



EXTREME LOW VF SCHOTTKY RECTIFIER

Voltage

20-40 V

Current

0.5 A

Features

- Ultra low forward voltage, low power loss
- Surface mount package
- Ultra thin profile package for space constrained utilization
- Lead free in compliance with EU RoHS 2.0
- Green molding compound as per IEC 61249 standard

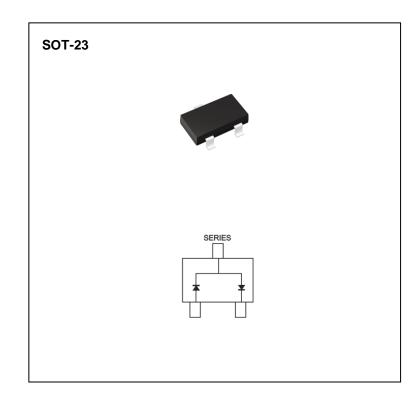
Applications

- Low voltage rectification
- Reverse polarity protection
- Low power consumption applications

Mechanical Data

- Case: Molded plastic, SOT-23
- Terminals: Solderable per MIL-STD-750, Method 2026
- Approx. Weight: 0.0003 ounces, 0.0084 grams

Maximum Ratings ($T_A = 25$ $^{\circ}$ C unless otherwise noted)



PARAMETER	SYMBOL	SBA0520SA	SBA0530SA	SBA0540SA	UNIT	
Maximum repetitive peak reverse voltage	V_{RRM}	20	30	40	V	
Maximum rms voltage	V_{RMS}	14	21	28	V	
Maximum dc blocking voltage	V_R	20	30	40	V	
Maximum average forward rectified current	I _{F(AV)}	0.5				
Peak forward surge current: 8.3ms single half sine- wave Superimposed on rated load	I _{FSM}	2				
T cital the control of the control	R _{θJA} ⁽¹⁾	350				
Typical thermal resistance	R _{0JC} (2)	180				
Operating junction temperature range	T_J	-55 to +150				
Storage temperature range	T _{STG}	-55 to +150				

Electrical Characteristics

DADAMETED	SYMBOL TEST CO	NOITION	SBA0520SA		SBA0530SA		SBA0540SA		LINUT	
PARAMETER		TEST CONDITION		TYP.	MAX.	TYP.	MAX.	TYP.	MAX.	UNIT
Forward voltage	V_{F} $I_{F} = 100$ $I_{F} = 500$ $I_{F} = 10m$	I _F = 10mA	T _J =25 °C	0.24	-	0.25	-	0.23	-	V
		I _F = 100mA		0.32	-	0.33	-	0.35	-	
		I _F = 500mA		-	0.48	-	0.52	-	0.6	
		$I_F = 10mA$	T _J =125 °C	0.13	-	0.13	-	0.15	-	V
		I _F = 100mA		0.23	-	0.24	-	0.29	-	
Reverse current		V _R = 10V	T _J =25°C	4.6	-	4	-	1.3	-	μА
	$V_{R} = 3$ $V_{R} = 2$ $V_{R} = 2$ $V_{R} = 3$	V _R = 20V		-	100	9	-	1.9	-	
		$V_R = 30V$		-	-	-	100	3.1	-	
		$V_R = 40V$		-	-	-	-	-	50	
		V _R = 20V	T _J =125 °C	1.7	-	1.4	-	0.5	-	mA
		$V_R = 30V$		-	-	3.5	-	0.8	-	
		$V_R = 40V$		-	-	-	-	1.3	-	

Note: 1. Mounted on a FR4 PCB, single-sided copper, mini pad.

- 2. Mounted on a FR4 PCB, single-sided copper, with 100cm² copper pad area.
- 3. Short duration pulse test used to minimize self-heating effect.





TYPICAL CHARACTERISTIC CURVES

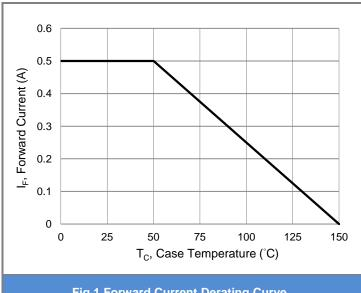


Fig.1 Forward Current Derating Curve

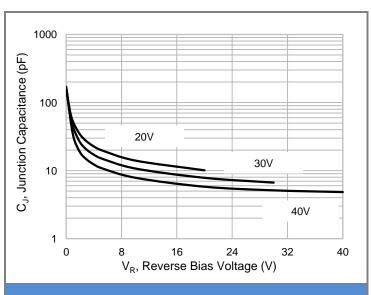
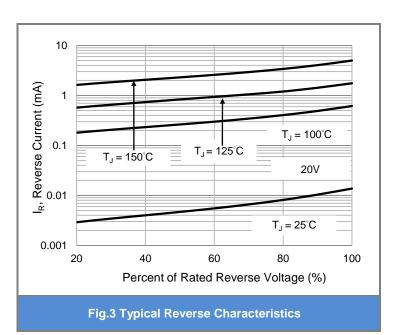
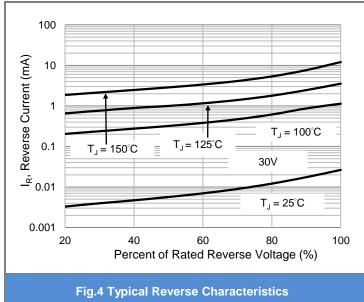
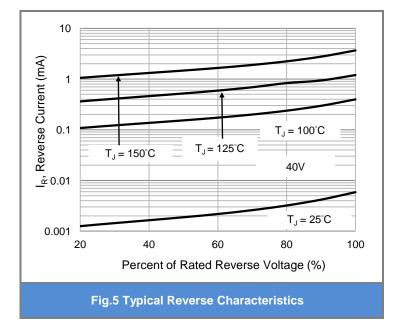
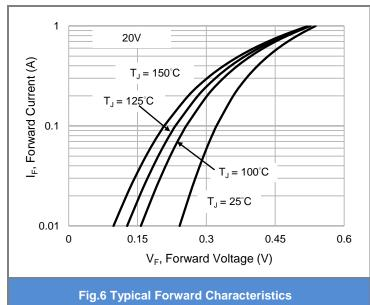


Fig. 2 Typical Junction Capacitance



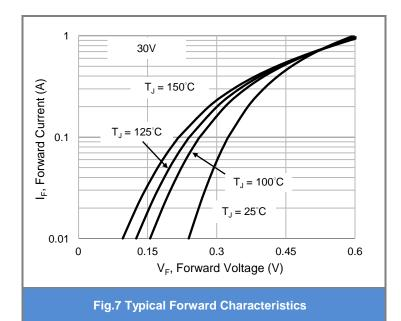


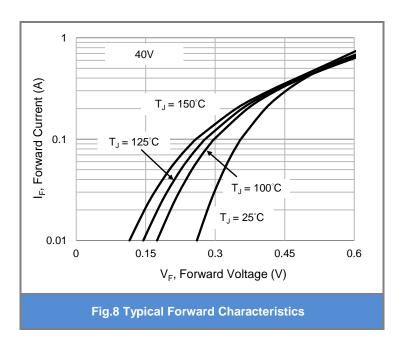












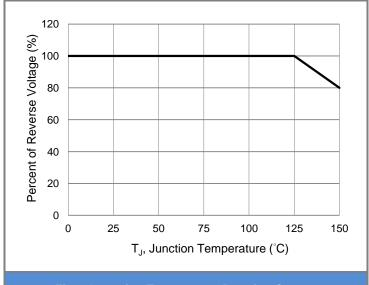


Fig.9 Operating Temperature Derating Curve

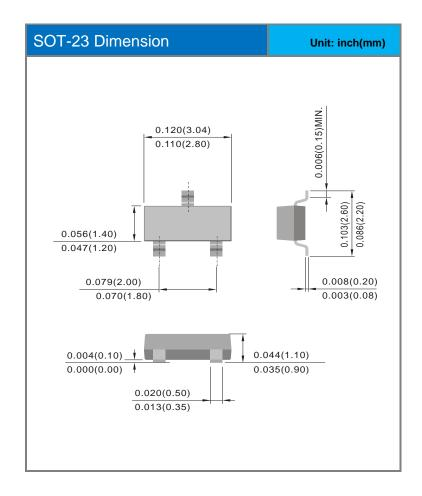


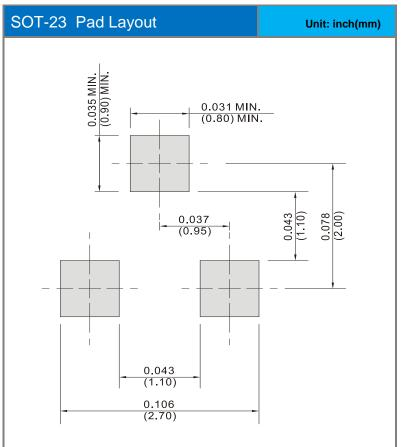


Part No Packing Code Version

Part No Packing Code	Package Type	Packing Type	Marking	Version
SBA0520SA_R1_00001	SOT-23	3K pcs / 7" reel	2SA	Halogen free
SBA0530SA_R1_00001	SOT-23	3K pcs / 7" reel	3SA	Halogen free
SBA0540SA_R1_00001	SOT-23	3K pcs / 7" reel	4SA	Halogen free

Packaging Information & Mounting Pad Layout









Disclaimer

- Reproducing and modifying information of the document is prohibited without permission from Panjit International Inc..
- Panjit International Inc. reserves the rights to make changes of the content herein the document anytime without notification. Please refer to our website for the latest document.
- Panjit International Inc. disclaims any and all liability arising out of the application or use of any product including damages incidentally and consequentially occurred.
- Panjit International Inc. does not assume any and all implied warranties, including warranties of fitness for particular purpose, non-infringement and merchantability.
- Applications shown on the herein document are examples of standard use and operation. Customers are responsible in comprehending the suitable use in particular applications. Panjit International Inc. makes no representation or warranty that such applications will be suitable for the specified use without further testing or modification.
- The products shown herein are not designed and authorized for equipments requiring high level of reliability or relating to human life and for any applications concerning life-saving or life-sustaining, such as medical instruments, transportation equipment, aerospace machinery et cetera. Customers using or selling these products for use in such applications do so at their own risk and agree to fully indemnify Panjit International Inc. for any damages resulting from such improper use or sale.
- Since Panjit uses lot number as the tracking base, please provide the lot number for tracking when complaining.