



LOW VF SCHOTTKY RECTIFIER

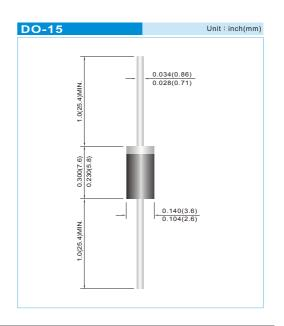
VOLTAGE 40 Volt CURRENT 3 Ampere

FEATURES

- Plastic package has Underwriters Laboratory Flammability Classification 94V-O utilizing Flame Retardant Epoxy Molding Compound.
- · Low forward voltage drop, low power losses
- · High efficiency operation
- Lead free in compliance with EU RoHS 2.0

MECHANICAL DATA

- · Case: DO-15 Molded plastic
- Terminals: Axial leads, solderable per MIL-STD-750, Method 2026
- · Polarity: Color band denotes cathode end
- · Weight: 0.014 ounces, 0.4 grams



MAXIMUM RATINGS(TA=25°C unless otherwise noted)

PARAMETER	SYMBOL	VALUE	UNIT
Maximum repetitive peak reverse voltage	VRRM	40	V
Maximum rms voltage	VRMS	28	V
Maximum dc blocking voltage	VR	40	V
Maximum average forward rectified current	l F(AV)	3	А
Peak forward surge current: 8.3ms single half sine-wave uperimposed on rated load	IFSM	150	А
Typical thermal resistance (Note 1)	Rөла Rөлс	80 38	°C/W
Operating junction temperature range	TJ	-55 to + 150	°C
Storage temperature range	Тѕтс	-55 to + 150	°C

Note: 1. Mounted on 48cm² FR-4 PCB.

ELECTRICAL CHARACTERISTICS(TA=25°C unless otherwise noted)

PARAMETER	SYMBOL	TEST CONDITIONS		MIN.	TYP.	MAX.	UNIT
Breakdown voltage	VBR	I R=1mA		40	-	-	٧
Instantaneous forward voltage	VF	I F=0.1A I F=1.5A I F=3A	TJ=25°C	-	0.29 0.39 0.44	- - 0.46	V
		F=0.1A F=1.5A F=3A	TJ=125°C		0.14 0.28 0.36	-	V
Reverse current	l R	V _R =32V		-	15	-	μΑ
		V _R =40V	TJ=25°C TJ=125°C	-	- 15	60 -	μA mA





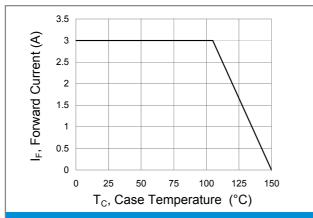


Fig.1 Forward Current Derating Curve

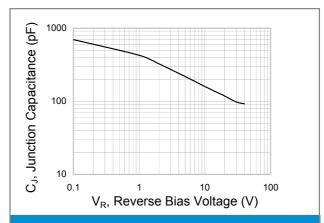


Fig.2 Typical Junction Capacitance

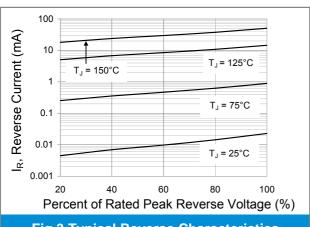


Fig.3 Typical Reverse Characteristics

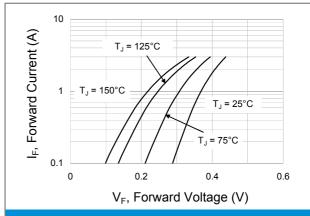


Fig.4 Typical Forward Characteristics

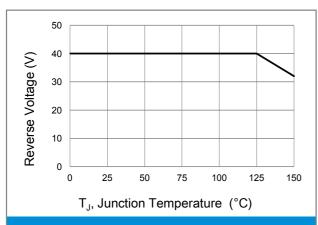


Fig.5 Operating Temperature Derating Curve





Part No_packing code_Version

SB340LS_AY_00001

SB340LS_AY_10001

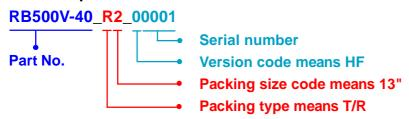
SB340LS_B0_00001

SB340LS_B0_10001

SB340LS_R2_00001

SB340LS_R2_10001

For example:



Packing Code XX			Version Code XXXXX			
Packing type	1 st Code	Packing size code	2 nd Code	HF or RoHS	1 st Code	2 nd ~5 th Code
Tape and Ammunition Box (T/B)	A	N/A	0	HF	0	serial number
Tape and Reel (T/R)	R	7"	1	RoHS	1	serial number
Bulk Packing (B/P)	В	13"	2			
Tube Packing (T/P)	Т	26mm	X			
Tape and Reel (Right Oriented) (TRR)	S	52mm	Y			
Tape and Reel (Left Oriented) (TRL)	L	PANASERT T/B CATHODE UP (PBCU)	U			
FORMING	F	PANASERT T/B CATHODE DOWN (PBCD)	D			





Disclaimer

- Reproducing and modifying information of the document is prohibited without permission from Panjit International Inc..
- Panjit International Inc. reserves the rights to make changes of the content herein the document anytime without notification. Please refer to our website for the latest document.
- Panjit International Inc. disclaims any and all liability arising out of the application or use of any product including damages incidentally and consequentially occurred.
- Panjit International Inc. does not assume any and all implied warranties, including warranties of fitness for particular purpose, non-infringement and merchantability.
- Applications shown on the herein document are examples of standard use and operation.
 Customers are responsible in comprehending the suitable use in particular applications.
 Panjit International Inc. makes no representation or warranty that such applications will be suitable for the specified use without further testing or modification.
- The products shown herein are not designed and authorized for equipments requiring high level of reliability or relating to human life and for any applications concerning life-saving or life-sustaining, such as medical instruments, transportation equipment, aerospace machinery et cetera. Customers using or selling these products for use in such applications do so at their own risk and agree to fully indemnify Panjit International Inc. for any damages resulting from such improper use or sale.
- Since Panjit uses lot number as the tracking base, please provide the lot number for tracking when complaining.