# Surface Mount Glass Passivated Bridge Rectifier

Voltage

CONDUCTOR

ΡΛΝ

Features

- Glass passivated chip junction
- UL recognition file number E111753

1000 V

- · Ideally suited for automatic assembly
- Save space on printed circuit boards
- Ultra thin profile package for space constrained utilization
- Lead free in compliance with EU RoHS 2.0
- Halogen-free according to IEC 61249 standard

### **Mechanical Data**

- Case : M8 Package
- Terminals : Solderable per MIL-STD-750, Method 2026

**Key Parameters** 

Value

1000V

**8**A

170A

5uA

**M8** 

• Approx. Weight : 0.4794 grams

### Application

- Quick Charger (<45W)
- General power adapter (<50W)
- USB PD , NB Adapter (<65W)
- 3-in-1 DTV Power Board (<45W)

**Parameter** 

VRRM

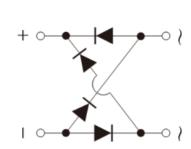
I<sub>F</sub>(AV)

**I**FSM

 $\mathbf{I}_{R}$ 

Package

• Smart speaker adapter( <40W)





HF





**M8** 

Current



### Maximum Ratings and Thermal Characteristics (T<sub>A</sub> = 25 °C unless otherwise noted)

PARAMETER	SYMBOL	LIMIT	UNITS		
Maximum Repetitive Peak Reverse Voltage		Vrrm	1000	V	
Maximum RMS Voltage		V <sub>RMS</sub>	700	V	
Maximum DC Blocking Voltage		V <sub>DC</sub>	1000	V	
Maximum Average Forward Current		IF(AV)	8	А	
Peak Forward Surge Current : 8.3 ms Single Half Sine-Wave Superimposed On Rated Load	@ T <sub>A</sub> = 25 °C		170		
	@ T <sub>A</sub> = 125 °C	IFSM	136	A	
Peak Forward Surge Current : 1.0 ms Single Half Sine-Wave Superimposed On Rated Load	@ T <sub>A</sub> = 25 °C		340		
	@ T <sub>A</sub> = 125 °C	IFSM	272	A	
$I^2$ t rating for fusing (t = 8.3ms)		l <sup>2</sup> t	120	A <sup>2</sup> S	
Typical Junction Capacitance		6		pF	
Measured at 1 MHZ And Applied $V_R = 4 V$		CJ	55		
	R <sub>θJA</sub>	20			
Typical Thermal Resistance (Note 1)	R <sub>θJL</sub>	8	°C/W		
		Rejc	6		
Operating junction and storage tempe	erature range	TJ, TSTG	-55~150	°C	

## Electrical Characteristics (T<sub>A</sub> = 25 °C unless otherwise noted)

PARAMETER	SYMBOL	TEST CONDITION	MIN.	TYP.	MAX.	UNITS	
Forward Voltage	VF	I <sub>F</sub> = 4 A, T <sub>J</sub> = 25 °C	-	-	1.05	V	
Reverse Current	I <sub>R</sub>	V <sub>R</sub> = 1000 V, T <sub>J</sub> = 25 °C	-	-	5		
		V <sub>R</sub> = 1000 V,T <sub>J</sub> = 125 °C	-	-	100	uA	

NOTES :

1. Mounted on a FR4,100x100x1.6mm ,2oz copper pad area.



# **PM810**

### **TYPICAL CHARACTERISTIC CURVES**

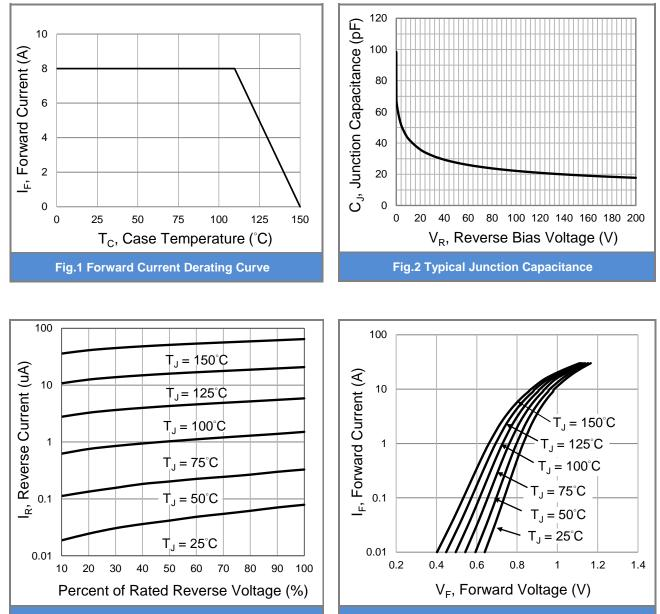


Fig.3 Typical Reverse Characteristics

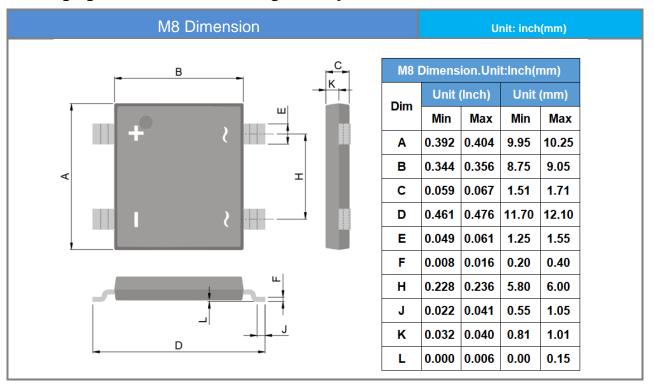
Fig.4 Typical Forward Characteristics

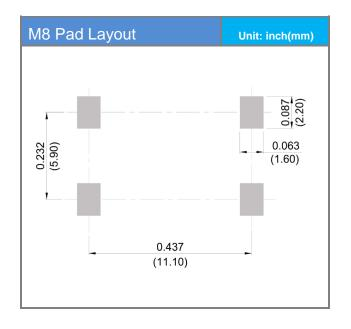


### **Product and Packing Information**

Part No.	Package Type	Packing Type	Marking
PM810	M8	2K pcs / 13" reel	PM810

### **Packaging Information & Mounting Pad Layout**









# Disclaimer

- Reproducing and modifying information of the document is prohibited without permission from Panjit International Inc..
- Panjit International Inc. reserves the rights to make changes of the content herein the document anytime without notification. Please refer to our website for the latest document.
- Panjit International Inc. disclaims any and all liability arising out of the application or use of any product including damages incidentally and consequentially occurred.
- Panjit International Inc. does not assume any and all implied warranties, including warranties of fitness for particular purpose, non-infringement and merchantability.
- Applications shown on the herein document are examples of standard use and operation. Customers are responsible in comprehending the suitable use in particular applications. Panjit International Inc. makes no representation or warranty that such applications will be suitable for the specified use without further testing or modification.
- The products shown herein are not designed and authorized for equipments requiring high level of reliability or relating to human life and for any applications concerning life-saving or life-sustaining, such as medical instruments, transportation equipment, aerospace machinery et cetera. Customers using or selling these products for use in such applications do so at their own risk and agree to fully indemnify Panjit International Inc. for any damages resulting from such improper use or sale.
- Since Panjit uses lot number as the tracking base, please provide the lot number for tracking when complaining.