SEMI CONDUCTOR

Ultra Low Capacitance TVS/ESD Protection

V_{RWM}

Features

PΛN

- IEC61000-4-2(ESD): ±15kV Air, ±8kV Contact Compliance
- IEC61000-4-4(EFT): 20A(5/50nS)
- IEC61000-4-5(Lightning): 2.5A(8/20μS)

5 V

- Low leakage current, maximum 1µA at rated voltage
- Lead free in compliance with EU RoHS 2011/65/EU directive.
- Green molding compound as per IEC61249 Std.

(Halogen Free)

Mechanical Data

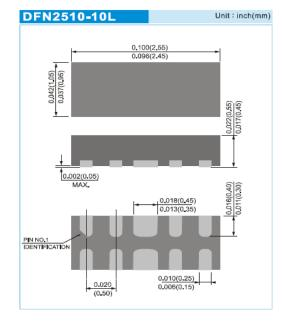
- Case: DFN2510-10L, Plastic
- Terminals: Solderable per MIL-STD-750, Method 2026
- Approx. Weight: 0.00004 ounces, 0.0011 grams
- Marking: JE5U

Applications

- USB3.0 Data Line Protection
- High Definition Multi-Media Interface Protection
- Monitors and Flat Panel Displays Notebook computers
- Video Line Protection & Base Stations
- 10/100/1000 Ethernet
- HDSL, IDSL Secondary IC Side Protection
- Control Signal Lines Protection

Maximum Ratings ($T_A=25^{\circ}C$ unless otherwise noted)

PARAMETER	SYMBOL	LIMIT	UNITS	
ESD IEC61000-4-2(Air)	N	±15	kV	
ESD IEC61000-4-2(Contact)	V _{ESD}	±8		
Operating Junction Temperature Range	TJ	-55 to +150	°C	
Storage Temperature Range	T _{STG}	-55 to +150	°C	



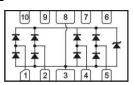


Fig.175(Top View)

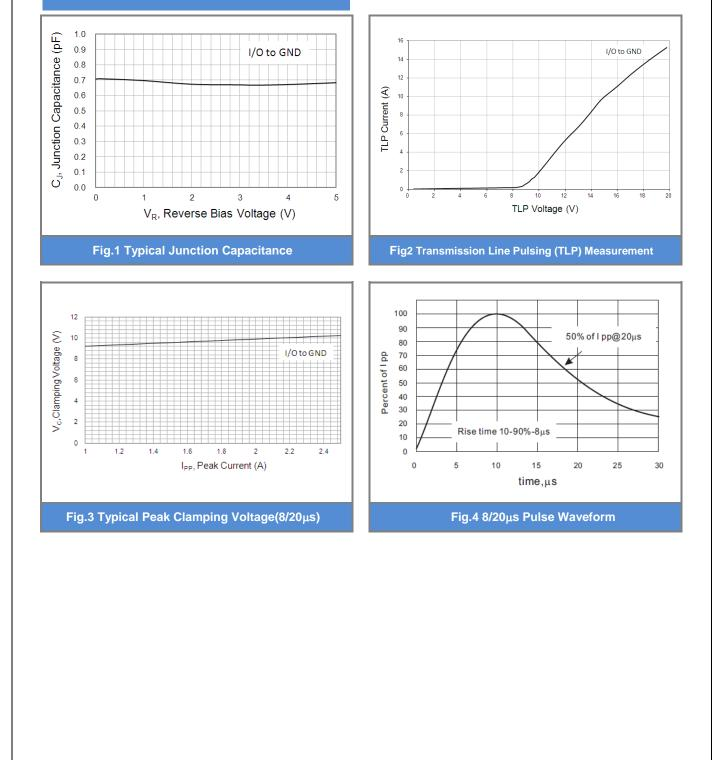


Electrical Characteristics ($T_A=25^{\circ}C$ unless otherwise noted)

PARAMETER	SYMBOL	TEST CONDITION	MIN.	TYP.	MAX.	UNITS
Reverse Stand-Off Voltage	V _{RWM}	-	-	-	5	V
Reverse Breakdown Voltage	V _{BR}	I _{BR} =1mA, Between any I/O pins to GND	6	-	9	V
Reverse leakage current	I _R	V _R =5V, any I/O pin to GND	-	-	1	μA
Clamping Voltage	V _{CL}	I _{PP} =1A, t _P =8/20μs, any I/O pin to GND	-	9.5	12	V
		I _{PP} =2.5A, t _P =8/20μs, any I/O pin to GND	-	11	13	
Clamping Voltage TLP ^(Note 1)	V _{CL}	I _{PP} =4A, t _P =100ns, any I/O pin to GND	-	12	-	V
		I _{PP} =8A, t _P =100ns, any I/O pin to GND	-	14	-	
Dynamic Resistance ^(Note 1)	R _{DYN}	t _P =100ns	-	0.5	-	Ω
Off State Junction Capacitance	CJ	0Vdc Bias f=1MHz, Between any I/O pins to GND	-	0.6	0.8	pF
		0Vdc Bias f=1MHz, Between any I/O pins	-	0.35	0.4	

NOTES :

1. Testing using Transmission Line Pulse (TLP) conditions: $Z_0 = 50\Omega$, $t_P = 100$ ns.



TYPICAL CHARACTERISTIC CURVES

CONDUCTOR PJE5UFN10A







PART NO PACKING CODE VERSION

Part No Packing Code	Package Type	Packing Type	Marking	Version
PJE5UFN10A_R1_00001	DFN2510-10L	5K pcs / 7" reel	JE5U	Halogen free
PJE5UFN10A_R2_00001	DFN2510-10L	12K pcs / 13" reel	JE5U	Halogen free

For example :



• Part No. - Version code means HF

Packing size code means 13"

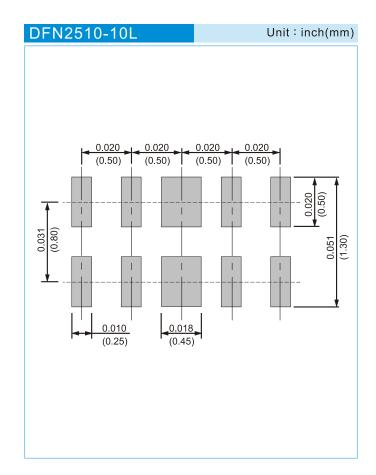
Serial number

-• Packing type means T/R

Packing Code XX			Version Code XXXXX			
Packing type	1 st Code	Packing size code	2 nd Code	HF or RoHS	1 st Code	2 nd ~5 th Code
Tape and Ammunition Box (T/B)	Α	N/A	0	HF	0	serial number
Tape and Reel (T/R)	R	7"	1	RoHS	1	serial number
Bulk Packing (B/P)	В	13"	2			
Tube Packing (T/P)	т	26mm	X			
Tape and Reel (Right Oriented) (TRR)	S	52mm	Y			
Tape and Reel (Left Oriented) (TRL)	L	PANASERT T/B CATHODE UP (PBCU)	U			
FORMING	F	PANASERT T/B CATHODE DOWN (PBCD)	D			



MOUNTING PAD LAYOUT







Disclaimer

- Reproducing and modifying information of the document is prohibited without permission from Panjit International Inc..
- Panjit International Inc. reserves the rights to make changes of the content herein the document anytime without notification. Please refer to our website for the latest document.
- Panjit International Inc. disclaims any and all liability arising out of the application or use of any product including damages incidentally and consequentially occurred.
- Panjit International Inc. does not assume any and all implied warranties, including warranties of fitness for particular purpose, non-infringement and merchantability.
- Applications shown on the herein document are examples of standard use and operation. Customers are responsible in comprehending the suitable use in particular applications. Panjit International Inc. makes no representation or warranty that such applications will be suitable for the specified use without further testing or modification.
- The products shown herein are not designed and authorized for equipments requiring high level of reliability or relating to human life and for any applications concerning life-saving or life-sustaining, such as medical instruments, transportation equipment, aerospace machinery et cetera. Customers using or selling these products for use in such applications do so at their own risk and agree to fully indemnify Panjit International Inc. for any damages resulting from such improper use or sale.
- Since Panjit uses lot number as the tracking base, please provide the lot number for tracking when complaining.