

## Silicon Carbide Schottky Barrier Diode



#### Features

- Temperature Independent Switching Behavior
- High Surge Current Capability
- Low Switching Loss
- Zero Reverse Recovery
- High junction temperature 175 °C
- Lead free in compliance with EU RoHS 2.0
- Green molding compound as per IEC 61249 standard

### **Mechanical Data**


- Case: TO-220AC molded plastic
- Terminals: Solderable per MIL-STD-750, Method 2026
- Approx. Weight: 1.8903 grams

### Application

• PFC, UPS, PV Inverter, EV Charging Station, Welder

### **Maximum Ratings and Thermal Characteristics** (T<sub>c</sub> = 25 °C unless otherwise specified)

PARAMETI	SYMBOL	LIMIT	UNITS		
Repetitive Peak Reverse Voltage	Vrrm	650	V		
DC Blocking Voltage	V <sub>DC</sub>	650	V		
Continuous Forward Current	Tc= 145 °C	IF	16	А	
Repetitive Peak Surge Current	$T_{C}=25 \circ C$ , $t_{p}=10ms$		52	А	
Half Sine Wave, D=0.1	$T_C=125 \circ C$ , $t_p =10ms$	IFRM	44		
Peak Forward Surge Current	$T_{C}=25 \circ C$ , $t_{p}=10ms$		64	А	
Half Sine Wave	$T_C=125 \circ C$ , $t_p=10ms$		56		
Peak Forward Surge Current $t_p = 10us$ , Pulse	IFSM	584	А		
Maximum Power Dissipation	P <sub>total</sub>	149.2	W		
Operating Junction Temperature Ra	TJ	-55~175	°C		
Storage Temperature Range	Tstg	-55~175	٥C		



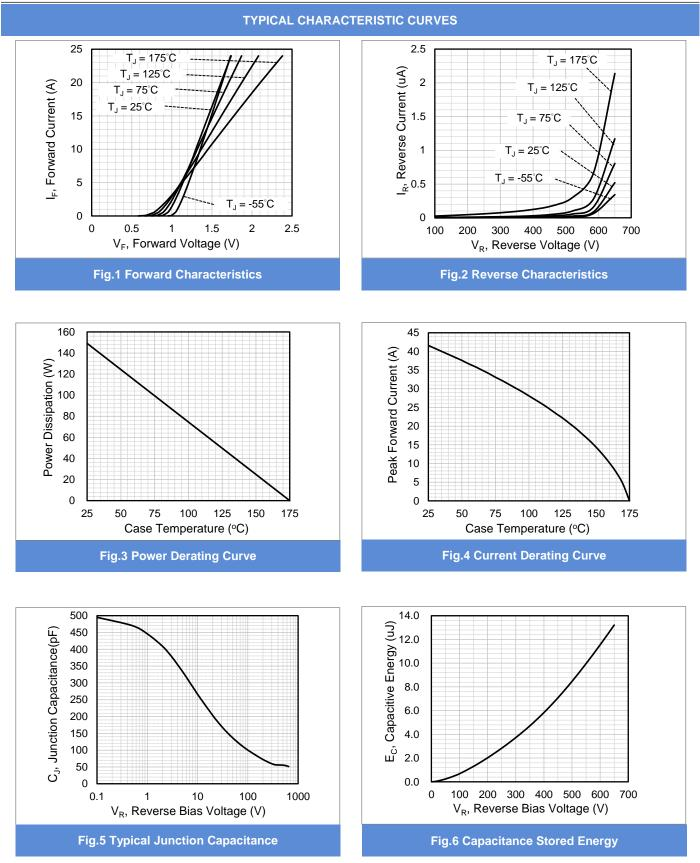


# Electrical Characteristics (Tc = 25 °C unless otherwise specified)

PARAMETER	SYMBOL	TEST CONDITION	MIN.	TYP.	MAX.	UNITS	
Forward Voltage Drop	VF	I <sub>F</sub> = 16 A, T <sub>J</sub> = 25 °C	-	1.5	1.8	V	
		I <sub>F</sub> = 16 A, T <sub>J</sub> = 175 °C	-	1.84	-		
Reverse Leakage Current	IR	V <sub>R</sub> = 650 V, T <sub>J</sub> = 25 °C	-	0.5	60	μA	
		V <sub>R</sub> = 650 V, T <sub>J</sub> = 175 °C	-	2	-	μA	
Total Capacitive Charge	Qc	V <sub>R</sub> = 400V	-	35	-	nC	
Total Capacitance	С	V <sub>R</sub> = 1V, f = 1MHz	-	446	-	pF	
		V <sub>R</sub> = 200V, f = 1MHz	-	72	-	pF	
		V <sub>R</sub> = 400V, f = 1MHz	-	55	-	pF	
Capacitance Stored Energy	Ec	V <sub>R</sub> = 400V	-	5.8	-	μJ	
Thermal Resistance	Rejc		-	1.01	-	°C/W	



# PCDP1665GC

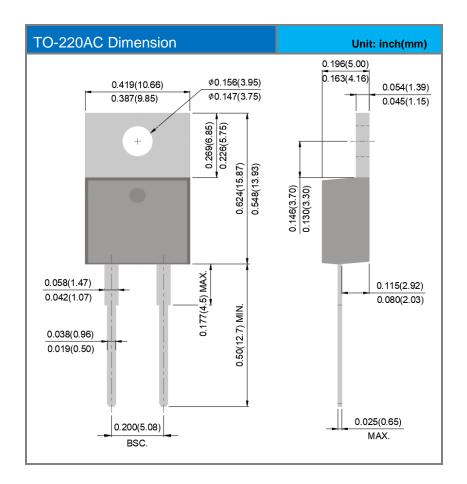


### **Product and Packing Information**



Part No.	Package Type	Packing Type	Marking
PCDP1665GC	TO-220AC	50pcs / Tube	CDP1665GC

### **Packaging Information**





# Disclaimer

- Reproducing and modifying information of the document is prohibited without permission from Panjit International Inc..
- Panjit International Inc. reserves the rights to make changes of the content herein the document anytime without notification. Please refer to our website for the latest document.
- Panjit International Inc. disclaims any and all liability arising out of the application or use of any product including damages incidentally and consequentially occurred.
- Panjit International Inc. does not assume any and all implied warranties, including warranties of fitness for particular purpose, non-infringement and merchantability.
- Applications shown on the herein document are examples of standard use and operation. Customers are responsible in comprehending the suitable use in particular applications. Panjit International Inc. makes no representation or warranty that such applications will be suitable for the specified use without further testing or modification.
- The products shown herein are not designed and authorized for equipments requiring high level of reliability or relating to human life and for any applications concerning life-saving or life-sustaining, such as medical instruments, transportation equipment, aerospace machinery et cetera. Customers using or selling these products for use in such applications do so at their own risk and agree to fully indemnify Panjit International Inc. for any damages resulting from such improper use or sale.
- Since Panjit uses lot number as the tracking base, please provide the lot number for tracking when complaining.