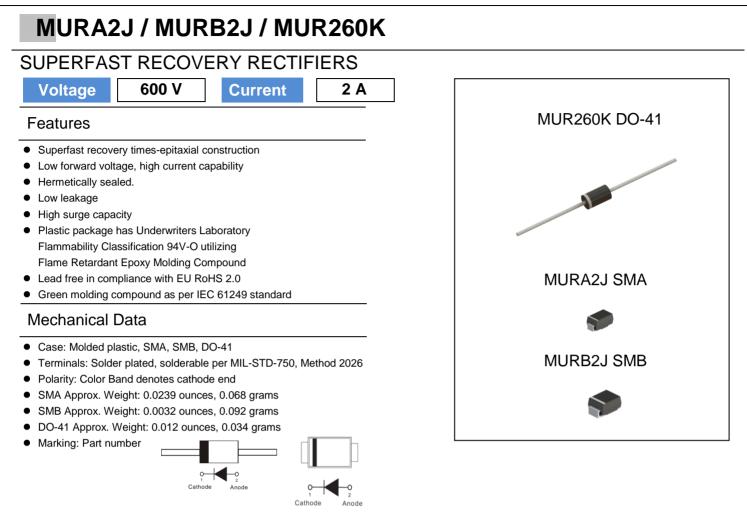
ΡΛΝ	ĴΪΤ
	SEMI CONDUCTOR





## Maximum Ratings (T<sub>A</sub>=25°C unless otherwise noted)

PARAMETER	SYMBOL	LIMIT	UNIT
Maximum repetitive peak reverse voltage	Vrrm	600	V
Maximum rms voltage	Vrms	420	V
Maximum dc blocking voltage	VR	600	V
Maximum average forward current	lf(AV)	2	А
Peak forward surge current : 8.3ms single half sine- wave superimposed on rated load	IFSM	30	А
Maximum forward voltage at 2A	VF	1.35	V
Maximum dc reverse current at rated dc blocking voltage	lr	5	μA
Operating and storage temperature range	Tj, Tsтg	-55 to +175	°C



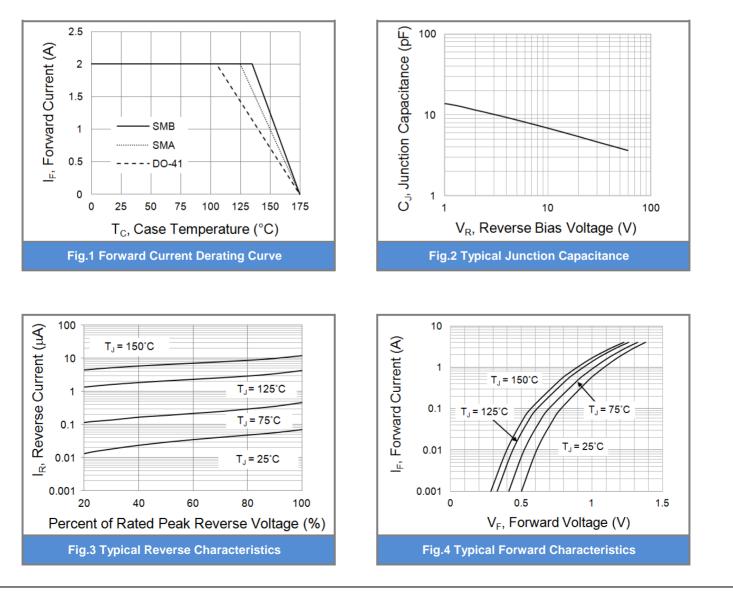
## MURA2J / MURB2J / MUR260K

PARAMETE	R	SYMBOL	LIMIT	UNIT
Maximum reverse recovery time	(Note 4)	Trr	50	ns
Typical thermal resistance	SMA(Note 3)	$R_{ extsf{ heta}JA}$	150	
	SMB(Note 3)	$R_{ extsf{ heta}JA}$	135	
	SMA(Note 1)	$R_{ extsf{ heta}JC}$	25	°C/W
	SMB(Note 1)	$R_{ extsf{ heta}JC}$	20	
	DO-41(Note 2)	$R_{ extsf{ heta}JL}$	55	

Maximum Ratings ( $T_A=25^{\circ}C$  unless otherwise noted)

Note : 1. Mounted on a FR4 PCB, single-sided copper, with 100cm<sup>2</sup> copper pad area

- 2.The testing condition of the thermal resistance (junction to lead) is based on 10 mm lead length between two 10cm x 10cm FR4 PCB single-sided copper pad
- 3. Mounted on a FR4 PCB, single-sided copper, mini pad
- 4. Reverse Recovery Test Conditions : IF=0.5A, IR=1A, Recover to 0.25A



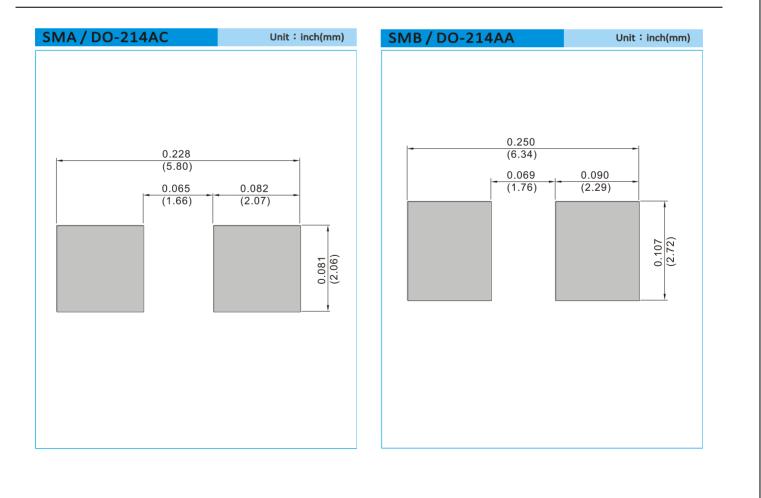




### PART NO PACKING CODE VERSION

Part No Packing Code	Package Type	Packing Type	Marking	Version
MUR260K_AY_00001	DO-41	5K pcs/ TB 52mm	MUR260K	Halogen free
MUR260K_B0_00001	DO-41	1K pcs/ Box	MUR260K	Halogen free
MUR260K_R2_00001	DO-41	5K pcs / 13" reel	MUR260K	Halogen free
MURA2J_R1_00001	SMA	1.8K pcs / 7" reel	MURA2J	Halogen free
MURA2J_R2_00001	SMA	7.5K pcs / 13" reel	MURA2J	Halogen free
MURB2J_R1_00001	SMB	0.8K pcs / 7" reel	MURB2J	Halogen free
MURB2J_R2_00001	SMB	3K pcs / 13" reel	MURB2J	Halogen free

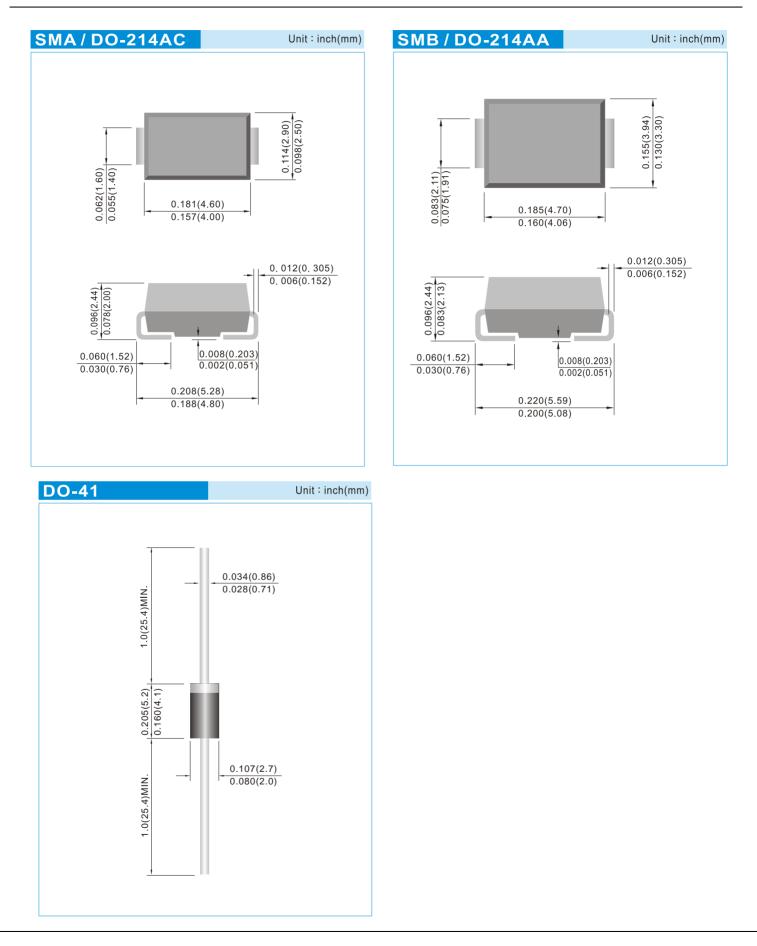
#### **MOUNTING PAD LAYOUT**







# MURA2J / MURB2J / MUR260K







## MURA2J / MURB2J / MUR260K

### Disclaimer

- Reproducing and modifying information of the document is prohibited without permission from Panjit International Inc..
- Panjit International Inc. reserves the rights to make changes of the content herein the document anytime without notification. Please refer to our website for the latest document.
- Panjit International Inc. disclaims any and all liability arising out of the application or use of any product including damages incidentally and consequentially occurred.
- Panjit International Inc. does not assume any and all implied warranties, including warranties of fitness for particular purpose, non-infringement and merchantability.
- Applications shown on the herein document are examples of standard use and operation. Customers are responsible in comprehending the suitable use in particular applications. Panjit International Inc. makes no representation or warranty that such applications will be suitable for the specified use without further testing or modification.
- The products shown herein are not designed and authorized for equipments requiring high level of reliability or relating to human life and for any applications concerning life-saving or life-sustaining, such as medical instruments, transportation equipment, aerospace machinery et cetera. Customers using or selling these products for use in such applications do so at their own risk and agree to fully indemnify Panjit International Inc. for any damages resulting from such improper use or sale.
- Since Panjit uses lot number as the tracking base, please provide the lot number for tracking when complaining.