



SURFACE MOUNT SWITCHING DIODES

Voltage 10

100 V

Power

200 mW

Features

- Very fast reverse recovery (Trr < 2ns typical)
- Low capacitance (2pF @0V typical)
- Surface mount package Ideally suited for automatic insertion
- Lead free in compliance with EU RoHS 2011/65/EU directive
- Green molding compound as per IEC61249 Std..
 (Halogen Free)

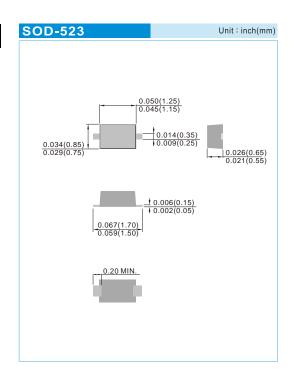
Mechanical Data

• Case: SOD-523 plastic case

• Terminals: Solderable per MIL-STD-750, Method 2026

• Approx. Weight: 0.00005 ounces, 0.0014 grams

Marking: T1



ABSOLUTE RATINGS

PARAMETER	SYMBOL	VALUE	UNIT
Maximum Reverse Voltage	VR	100	V
Peak Reverse Voltage	Vrrm	100	V
Continuous Forward Current	lf	0.2	Α
Non-repetitive Peak Forward Surge Current at t=1µs	IFSM	4	Α

THERMAL CHARACTERISTICS

PARAMETER	SYMBOL	VALUE	UNIT
Power Dissipation (Note 1)	Ртот	200	mW
Thermal Resistance, Junction to Ambient (Note 1)	Rөja	635	°C/W
Junction Temperature Range	TJ	-55 to +150	°C
Storage Temperature Range	Тѕтс	-55 to +150	°C

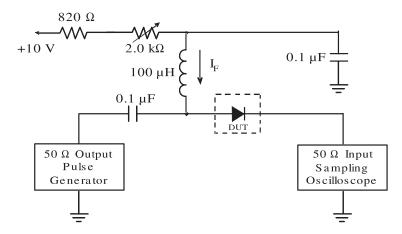
Note: 1.FR-4 Boand = $70 \times 60 \times 1$ mm





ELECTRICAL CHARACTERISTICS (T_J=25 °C, unless otherwise noted)

PARAMETER	SYMBOL	TEST CONDITION	MIN.	TYP	MAX.	UNIT
Reverse Breakdown Voltage	V _(BR)	IR=100μA	100	ı	-	V
Reverse Current	lr	VR =20V	-	-	0.025	μА
		VR =75V	-	-	5	
Forward Voltage	VF	I _F =10mA	-	-	1	V
Total Capacitance	CJ	VR=0V	-	-	4	pF
		f=1MHz				
Reverse Recovery Time (Figure 1)	Trr	IF = IR=10mA	ı	•	4	ns
		R _L =100Ω				



Notes: 1. A $2.0k\Omega$ variable resistor adjusted for a forward current (I_F) to 10mA

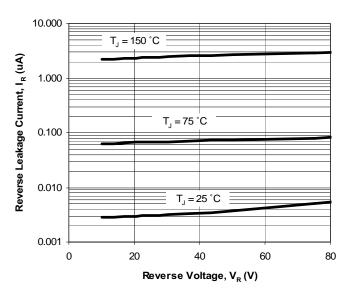
2. Input pulse is adjusted to $I_{R(peak)}$ is equal to 10 mA

Figure 1. REVERSE RECOVERY TIME EQUIVALENT TEST CIRCUIT





ELECTRICAL CHARACTERISTICS CURVE



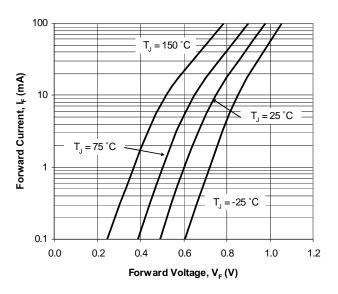


Fig. 2. Reverse Current vs. Reverse Voltage

Fig. 3. Forward Current vs. Forward Voltage

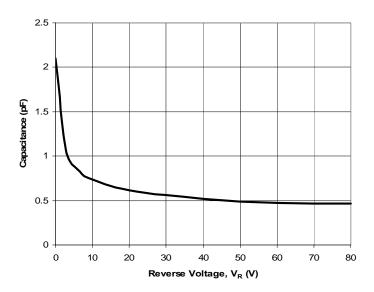
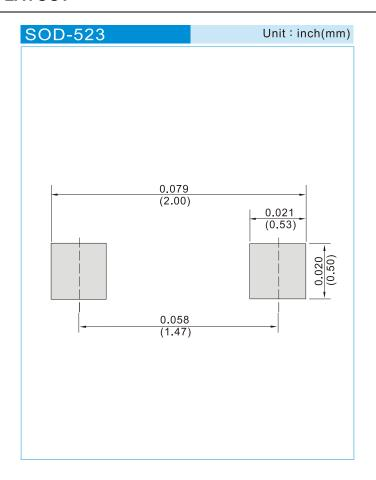


Fig. 4. Capacitance vs. Reverse Voltage





MOUNTING PAD LAYOUT



ORDER INFORMATION

• Packing information

T/R - 12K per 13" plastic Reel

T/R - 5K per 7" plastic Reel

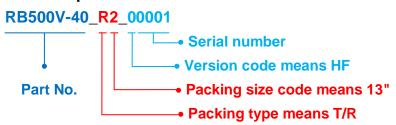




Part No_packing code_Version

MMBD914TS_R1_00001 MMBD914TS_R2_00001

For example :



Packing Code XX			Version Code XXXXX			
Packing type	1 st Code	Packing size code	2 nd Code	HF or RoHS	1 st Code	2 nd ~5 th Code
Tape and Ammunition Box (T/B)	Α	N/A	0	HF	0	serial number
Tape and Reel (T/R)	R	7"	1	RoHS	1	serial number
Bulk Packing (B/P)	В	13"	2			
Tube Packing (T/P)	Т	26mm	X			
Tape and Reel (Right Oriented) (TRR)	S	52mm	Y			
Tape and Reel (Left Oriented) (TRL)	L	PANASERT T/B CATHODE UP (PBCU)	U			
FORMING	F	PANASERT T/B CATHODE DOWN (PBCD)	D			





Disclaimer

- Reproducing and modifying information of the document is prohibited without permission from Panjit International Inc..
- Panjit International Inc. reserves the rights to make changes of the content herein the document anytime without notification. Please refer to our website for the latest document.
- Panjit International Inc. disclaims any and all liability arising out of the application or use of any product including damages incidentally and consequentially occurred.
- Panjit International Inc. does not assume any and all implied warranties, including warranties of fitness for particular purpose, non-infringement and merchantability.
- Applications shown on the herein document are examples of standard use and operation. Customers are
 responsible in comprehending the suitable use in particular applications. Panjit International Inc. makes no
 representation or warranty that such applications will be suitable for the specified use without further testing or
 modification.
- The products shown herein are not designed and authorized for equipments requiring high level of reliability or relating to human life and for any applications concerning life-saving or life-sustaining, such as medical instruments, transportation equipment, aerospace machinery et cetera. Customers using or selling these products for use in such applications do so at their own risk and agree to fully indemnify Panjit International Inc. for any damages resulting from such improper use or sale.
- Since Panjit uses lot number as the tracking base, please provide the lot number for tracking when complaining.