

Mini Surface Mount Schottky Barrier Rectifier

Current

3 A

Features

Voltage

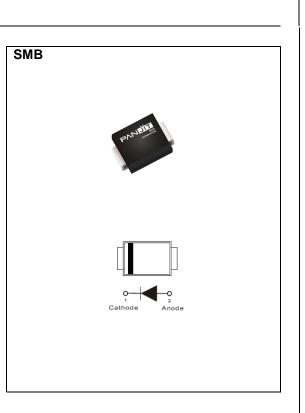
- Low forward voltage drop
- Ideal for automated placement
- Low power loss, high efficiency
- High surge current capability
- AEC-Q101 qualified
- Lead free in compliance with EU RoHS 2.0

60 V

• Green molding compound as per IEC 61249 standard

Mechanical Data

- Case : SMB Package
- Polarity : Color Band denotes cathode end
- Terminals : Solderable per MIL-STD-750, Method 2026
- Approx. Weight : 0.092 grams



Maximum Ratings and Thermal Characteristics (T_A = 25^oC unless otherwise noted)

| PARAMETER | | SYMBOL | LIMIT | UNITS | |
|--|----------|------------------|-------------|-------|--|
| Maximum Recurrent Peak Reverse Voltage | | Vrrm | 60 | V | |
| Maximum RMS Voltage | | VRMS | 42 | V | |
| Maximum DC Blocking Voltage | | V _{DC} | 60 | V | |
| Maximum Average Forward Rectified Current | | IF(AV) | 3 | A | |
| Peak Forward Surge Current : 8.3 ms single half sine- wave superimposed on rated load per diode | | I _{FSM} | 80 | A | |
| Typical Junction Capacitance Measured at 1 MHz And Applied $V_R = 4V$ | | CJ | 125 | pF | |
| Typical Thermal Resistance per diode | (Note 1) | Reja | 135 | °C/W | |
| | (Note 2) | Rejc | 18 | | |
| | (Note 2) | R _{θJL} | 23 | | |
| Operating Junction Temperature Range | | TJ | -65 to +175 | °C | |
| Storage Temperature Range | | Тѕтс | -65 to +175 | °C | |



Electrical Characteristics (T_A = 25^oC unless otherwise noted)

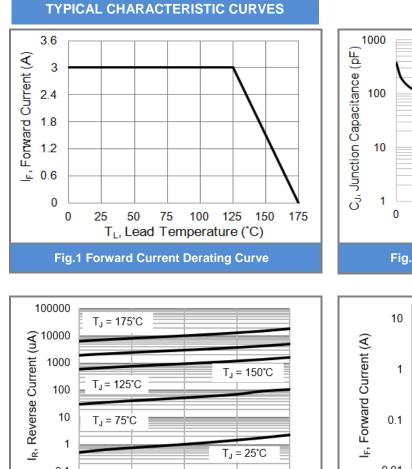
| PARAMETER | SYMBOL | TEST CONDITION | MIN. | TYP. | MAX. | UNITS | |
|-------------------------------|--------|--|------|------|------|-------|--|
| Instantaneous forward voltage | VF | I _F = 1 A, T _J = 25 °C | - | 0.47 | - | V | |
| | | I _F = 3 A, T _J = 25 °C | - | - | 0.74 | | |
| | | I _F = 1 A, T _J = 125 °C | - | 0.4 | - | | |
| | | I _F = 3 A, T _J = 125 °C | - | 0.57 | - | | |
| Reverse current | IR | V _R = 48 V, T _J = 25 °C | - | 1.5 | - | | |
| | | V _R = 60 V, T _J = 25 °C | - | - | 50 | uA | |
| | | V _R = 60 V, T _J = 125 °C | - | - | 20 | mA | |

NOTES :

- 1. Mounted on a FR4 PCB, single-sided copper, standard footprint.
- 2. Mounted on a FR4 PCB, single-sided copper, with 100 cm² copper pad area.



0.1 20

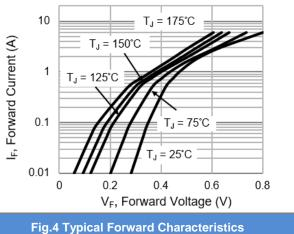


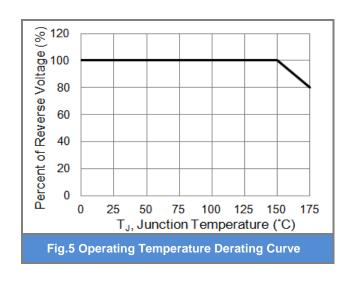
T_J = 25℃

100

80

12 24 36 48 60 V_R, Reverse Bias Voltage (V) **Fig.2 Typical Junction Capacitance**





40

60

Percent of Rated Reverse Voltage (%)

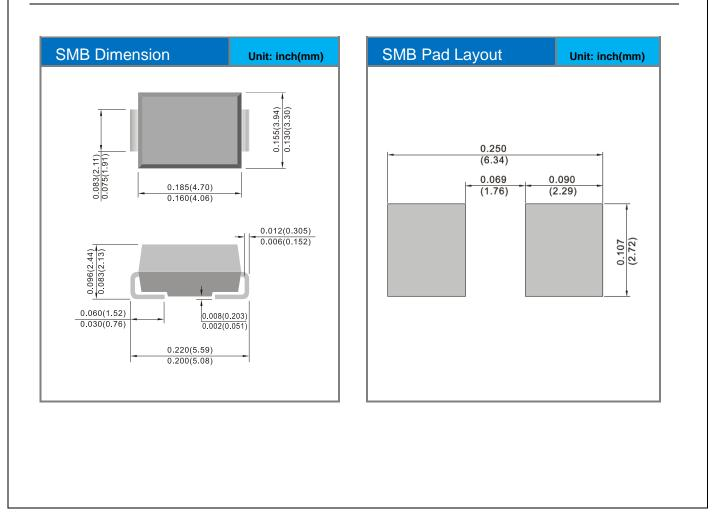
Fig.3 Typical Reverse Characteristics



Product and Packing Information

| Part No. | Package Type | Packing Type | Marking |
|----------|--------------|-------------------|---------|
| BR36-AU | SMB | 3K pcs / 13" reel | BR36 |

Packaging Information & Mounting Pad Layout





Disclaimer

- Reproducing and modifying information of the document is prohibited without permission from Panjit International Inc..
- Panjit International Inc. reserves the rights to make changes of the content herein the document anytime without notification. Please refer to our website for the latest document.
- Panjit International Inc. disclaims any and all liability arising out of the application or use of any product including damages incidentally and consequentially occurred.
- Panjit International Inc. does not assume any and all implied warranties, including warranties of fitness for particular purpose, non-infringement and merchantability.
- Applications shown on the herein document are examples of standard use and operation. Customers are responsible in comprehending the suitable use in particular applications. Panjit International Inc. makes no representation or warranty that such applications will be suitable for the specified use without further testing or modification.
- The products shown herein are not designed and authorized for equipments relating to human life and for any applications concerning life-saving or life-sustaining, such as medical instruments, aerospace machinery et cetera. Customers using or selling these products for use in such applications do so at their own risk and agree to fully indemnify Panjit International Inc. for any damages resulting from such improper use or sale.
- Since Panjit uses lot number as the tracking base, please provide the lot number for tracking when complaining.