



#### **SURFACE MOUNT SWITCHING DIODES**

Voltage 100 V Power 200 mW

#### **Features**

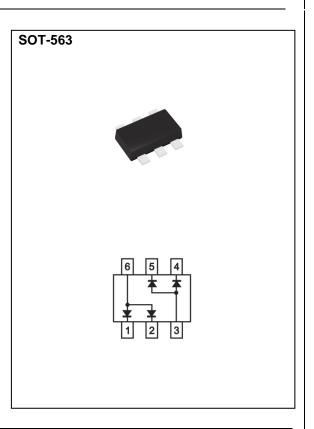
- Fast switching speed.
- Very low leakage current
- Low capacitance
- Surface mount package Ideally Suited for Automatic insertion
- Lead free in compliance with EU RoHS 2.0
- Green molding compound as per IEC 61249 standard

#### **Mechanical Data**

• Case: SOT-563 Package

• Terminals : Solderable per MIL-STD-750, Method 2026

• Approx. Weight: 0.0026 grams



### Maximum Ratings and Thermal Characteristics (T<sub>A</sub> = 25°C unless otherwise noted)

PARAMETER		SYMBOL	LIMIT	UNITS
Reverse Voltage		V <sub>R</sub>	100	V
Peak Reverse Voltage		V <sub>RM</sub>	100	V
Maximum Average Forward Current		I <sub>F(AV)</sub>	150	mA
Non-repetitive Peak forward current at T <sub>J</sub> (init)=25°C	tp = 1 us	I <sub>FSM</sub>	4	А
Power Dissipation		P <sub>D</sub>	200	mW
Maximum Junction Capacitance  Measured at 1 MHZ And Applied V <sub>R</sub> = 0 V		C₃	1.5	pF
Typical Thermal Resistance		R <sub>θJA</sub> <sup>(1)</sup>	625	°C/W
Operating Junction Temperature Range		TJ	-55~150	°C
Storage Temperature Range		T <sub>STG</sub>	-55~150	°C





### **Electrical Characteristics** (T<sub>A</sub> = 25°C unless otherwise noted)

PARAMETER	SYMBOL	TEST CONDITION	MIN.	TYP.	MAX.	UNITS
Forward Voltage	V <sub>F</sub>	I <sub>F</sub> = 1 mA, T <sub>J</sub> = 25 °C	-	-	0.715	V
		I <sub>F</sub> = 10 mA, T <sub>J</sub> = 25 °C	-	1	0.855	
		I <sub>F</sub> = 50 mA, T <sub>J</sub> = 25 °C	-	-	1	
		I <sub>F</sub> = 150 mA, T <sub>J</sub> = 25 °C	-	-	1.25	
Reverse Current	I <sub>R</sub>	V <sub>R</sub> = 25 V, T <sub>J</sub> = 25 °C	-	1	0.03	uA
		V <sub>R</sub> = 100 V, T <sub>J</sub> = 25 °C	-	ı	0.5	
Maximum Reverse Recovery Time	T <sub>RR</sub> (2)		-	-	4	ns

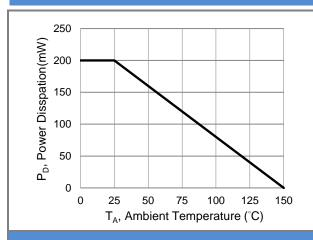
#### NOTES:

- 1. Mounted on a FR4, single-sided copper, with mini pad.
- 2. Test Condition : I<sub>F</sub> = 10 mA to I<sub>R</sub> = 10 mA, Recovery to 1mA, R<sub>L</sub> = 100  $\Omega$ .

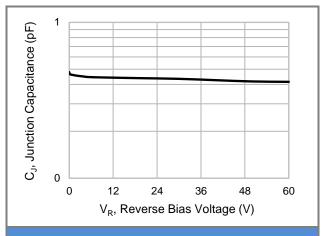




#### **TYPICAL CHARACTERISTIC CURVES**



**Fig.1 Power Derating Curve** 



**Fig.2 Typical Junction Capacitance** 

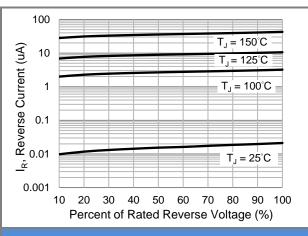
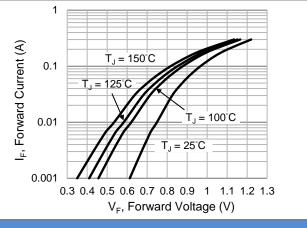


Fig.3 Typical Reverse Characteristics



**Fig.4 Typical Forward Characteristics** 

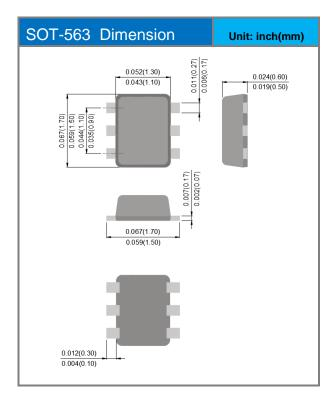


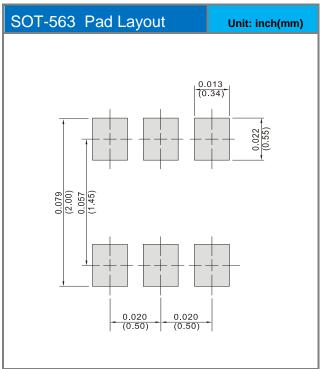


### Part No. Packing Code Version

Part No. Packing Code	Package Type	Packing Type	Marking	Version
BAW56E6_R1_00001	SOT-563	4K / 7" Reel	6E6	Halogen free RoHS compliant

### **Packaging Information & Mounting Pad Layout**









#### Disclaimer

- Reproducing and modifying information of the document is prohibited without permission from Panjit International Inc..
- Panjit International Inc. reserves the rights to make changes of the content herein the document anytime without notification. Please refer to our website for the latest document.
- Panjit International Inc. disclaims any and all liability arising out of the application or use of any product including damages incidentally and consequentially occurred.
- Panjit International Inc. does not assume any and all implied warranties, including warranties of fitness for particular purpose, non-infringement and merchantability.
- Applications shown on the herein document are examples of standard use and operation. Customers are
  responsible in comprehending the suitable use in particular applications. Panjit International Inc. makes no
  representation or warranty that such applications will be suitable for the specified use without further testing or
  modification.
- The products shown herein are not designed and authorized for equipments requiring high level of reliability or relating to human life and for any applications concerning life-saving or life-sustaining, such as medical instruments, transportation equipment, aerospace machinery et cetera. Customers using or selling these products for use in such applications do so at their own risk and agree to fully indemnify Panjit International Inc. for any damages resulting from such improper use or sale.
- Since Panjit uses lot number as the tracking base, please provide the lot number for tracking when complaining.