

Surface Mount Glass Passivated Bridge Rectifier

Voltage

1000 V

Current

2A

Features

- Glass passivated chip junction
- Ideally suited for automatic assembly
- High Surge Current Capability
- Designed for Surface Mount Application
- Lead free in compliance with EU RoHS 2.0
- Green molding compound as per IEC 61249 standard

Mechanical Data

• Case: ABS Package

• Terminals : Solderable per MIL-STD-750, Method 2026

• Approx. Weight: 0.0031 ounces, 0.088 grams

Application

- Quick Charger (<20W)
- General power adapter (<30W)
- In-door Led lighting, Bulb/ PAR lighting
- Netcom power (<35W)
- Smart speaker adapter(<20W)





Maximum Ratings and Thermal Characteristics ($T_A = 25$ °C unless otherwise noted)

PARAMETER			LIMIT	UNITS
Maximum Repetitive Peak Reverse Voltage		V_{RRM}	1000	V
Maximum RMS Voltage			700	V
Maximum DC Blocking Voltage			1000	V
Maximum Average Forward Current			2	Α
Peak Forward Surge Current : 8.3 ms Single Half Sine- Wave Superimposed On Rated Load	@ T _A = 25 °C @ T _A = 125 °C	IFSM	70 56	Α
Peak Forward Surge Current : 1.0 ms Single Half Sine- Wave Superimposed On Rated Load	@ T _A = 25 °C @ T _A = 125 °C	I _{FSM}	140 112	А
I ² t rating for fusing (t = 8.3ms)			20.3	A ² S
Typical Junction Capacitance Measured at 1 MHZ And Applied $V_R = 4 \text{ V}$			25	pF
Typical Thermal Resistance (Note 1) (Note 2)			60 16	°C/W
Operating Junction Temperature Range	TJ	-55~150	°C	
Storage Temperature Range		T _{STG}	-55~150	°C

Electrical Characteristics (T_A = 25 °C unless otherwise noted)

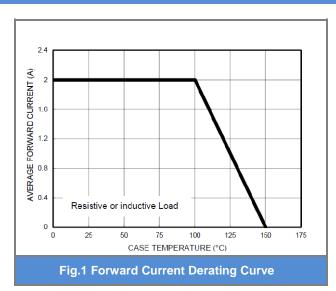
PARAMETER	SYMBOL	TEST CONDITION	MIN.	TYP.	MAX.	UNITS	
Forward Voltage	V _F	I _F = 2 A, T _J = 25 °C	ı	ı	1.1	V	
Reverse Current	I _R	V _R = 1000 V, T _J = 25 °C	-	-	5		
		V _R = 1000 V,T _J = 125 °C	-	-	100	uA	

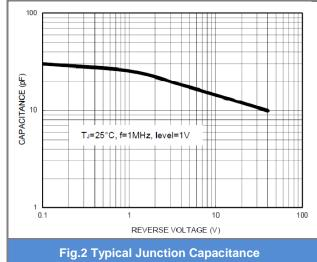
NOTES:

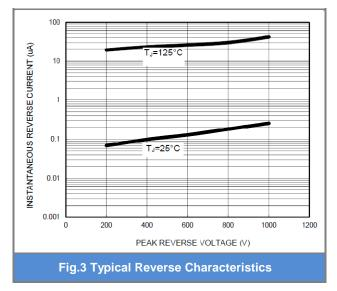
- 1. Mounted on a FR4 PCB standard pad
- 2. Mounted on glass epoxy PC board with 4x1.5x1.5(3.81x3.81 cm) copper pad area

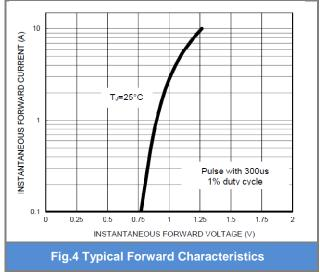


TYPICAL CHARACTERISTIC CURVES







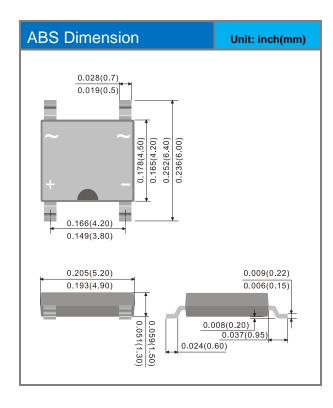


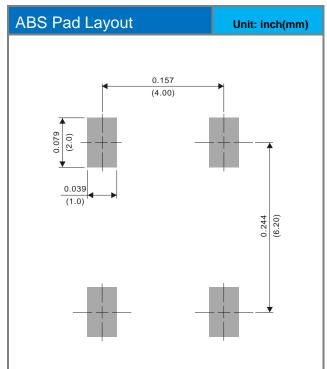


Part No. Packing Code Version

Part No. Packing Code	Package Type	Packing Type	Marking
ABS2MS_R2_00101	ABS	4K pcs / 13" reel	ABS2MS

Packaging Information & Mounting Pad Layout







Disclaimer

- Reproducing and modifying information of the document is prohibited without permission from Panjit International Inc..
- Panjit International Inc. reserves the rights to make changes of the content herein the document anytime without notification. Please refer to our website for the latest document.
- Panjit International Inc. disclaims any and all liability arising out of the application or use of any product including damages incidentally and consequentially occurred.
- Panjit International Inc. does not assume any and all implied warranties, including warranties of fitness for particular purpose, non-infringement and merchantability.
- Applications shown on the herein document are examples of standard use and operation. Customers are
 responsible in comprehending the suitable use in particular applications. Panjit International Inc. makes no
 representation or warranty that such applications will be suitable for the specified use without further testing or
 modification.
- The products shown herein are not designed and authorized for equipments requiring high level of reliability or relating to human life and for any applications concerning life-saving or life-sustaining, such as medical instruments, transportation equipment, aerospace machinery et cetera. Customers using or selling these products for use in such applications do so at their own risk and agree to fully indemnify Panjit International Inc. for any damages resulting from such improper use or sale.
- Since Panjit uses lot number as the tracking base, please provide the lot number for tracking when complaining.