



PAGE . 1

1N4448W-AU

SURFACE MOUNT SWITCHING DIODES

POWER

FEATURES

VOLTAGE

- Fast switching Speed
- Electrically Identical to Standard JEDEC

100 Volts

- High Conductance
- Surface Mount Package Ideally Suited for Automatic Insertion
- Lead free in comply with EU RoHS 2011/65/EU directives
- Green molding compound as per IEC61249 Std. . (Halogen Free)
- Acqire quality system certificate: TS16949
- AEC-Q101 qualified

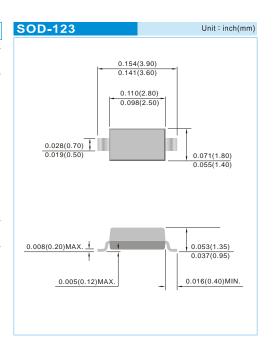
MECHANICAL DATA

• Case: SOD-123 plastic case.

• Terminals: Solderable per MIL-STD-750, Method 2026

• Standard packaging: 8mm tape • Weight: approximately 0.0104g

• Marking Code: A3



MAXIMUM RATINGS AND ELECTRICAL CHARACTERISTICS (TJ=25°C unless otherwise noted)

500mWatts

PARAMETER		VALUE	UNITS
Reverse Voltage	V _R	75	V
Peak Reverse Voltage	V _{RM}	100	V
RMS Voltage	V _{RMS}	50	V
Forward Continuous	I _{FM}	500	mA
Maximum DC Blocking Voltage	V _{DC}	75	V
Maximum Average Forward Current at Ta=25°C	I _{F(AV)}	150	mA
Peak Forward Surge Current, 1μs	I _{FSM}	4	А
Power Dissipation Derate Above 25°C	P _{тот}	500	mW
Maximum Forward Voltage	V _F	0.72 / 0.005A 1 / 0.1A	V
Maximum DC Reverse Current at Rated DC Blocking Voltage T _J =25°C		2.5@75V	μА
Junction Capacitance(Note1)	CJ	4	pF
Maximum Reverse Recovery (Note2)	t _{rr}	4	ns
Typical Thermal Resistance	$R_{_{\theta JA}}$	450	°C / W
Operating and Storage Temperature Range	$T_{J,}T_{STG}$	-55 to +150	°C

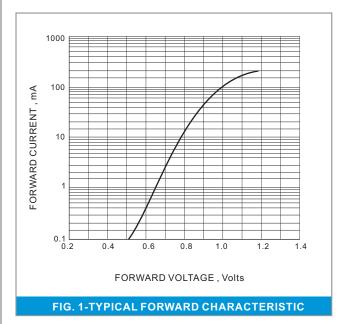
NOTE:

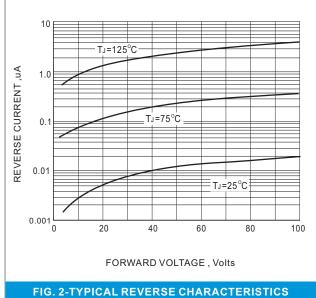
- 1. CJ at VR=0, f=1MHZ
- 2. From IF=10mA to IR=1mA, VR=6Volts, RL=100 Ω

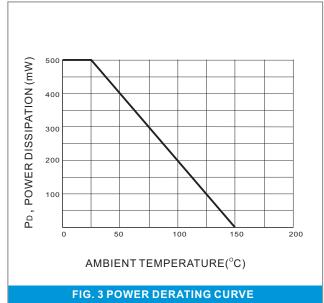
September 13,2013









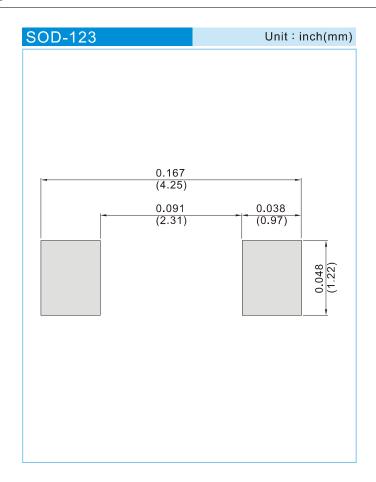


September 13,2013 PAGE . 2





MOUNTING PAD LAYOUT



ORDER INFORMATION

• Packing information

T/R - 10K per 13" plastic Reel

T/R - 3K per 7" plastic Reel

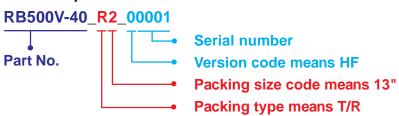




Part No_packing code_Version

1N4448W-AU_R1_000A1 1N4448W-AU_R2_000A1

For example:



Packing Code XX				Version Code XXXXX		
Packing type	1 st Code	Packing size code	2 nd Code	HF or RoHS	1st Code	2 nd ~5 th Code
Tape and Ammunition Box (T/B)	A	N/A	0	HF	0	serial number
Tape and Reel (T/R)	R	7"	1	RoHS	1	serial number
Bulk Packing (B/P)	В	13"	2			
Tube Packing (T/P)	Т	26mm	X			
Tape and Reel (Right Oriented) (TRR)	S	52mm	Y			
Tape and Reel (Left Oriented) (TRL)	L	PANASERT T/B CATHODE UP (PBCU)	U			
FORMING	F	PANASERT T/B CATHODE DOWN (PBCD)	D			

September 13,2013 PAGE . 4





Disclaimer

- Reproducing and modifying information of the document is prohibited without permission from Panjit International Inc..
- Panjit International Inc. reserves the rights to make changes of the content herein the document anytime without notification. Please refer to our website for the latest document.
- Panjit International Inc. disclaims any and all liability arising out of the application or use of any product including damages incidentally and consequentially occurred.
- Panjit International Inc. does not assume any and all implied warranties, including warranties
 of fitness for particular purpose, non-infringement and merchantability.
- Applications shown on the herein document are examples of standard use and operation.
 Customers are responsible in comprehending the suitable use in particular applications.
 Panjit International Inc. makes no representation or warranty that such applications will be suitable for the specified use without further testing or modification.
- The products shown herein are not designed and authorized for equipments requiring high level of reliability or relating to human life and for any applications concerning life-saving or life-sustaining, such as medical instruments, transportation equipment, aerospace machinery et cetera. Customers using or selling these products for use in such applications do so at their own risk and agree to fully indemnify Panjit International Inc. for any damages resulting from such improper use or sale.
- Since Panjit uses lot number as the tracking base, please provide the lot number for tracking when complaining.