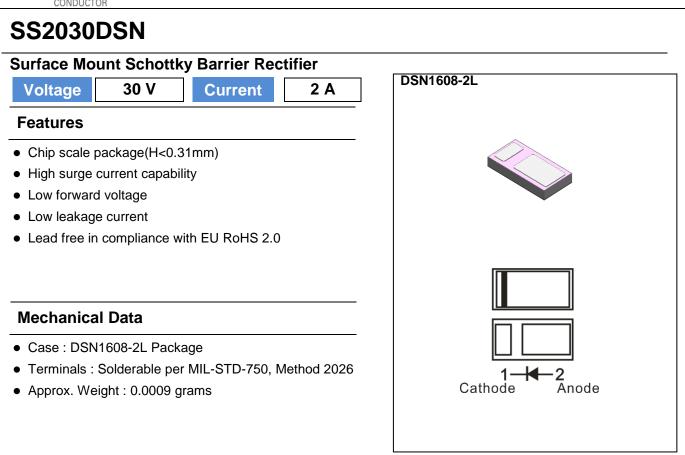
	1 A A A A A A A A A A A A A A A A A A A
ΡΛΝ	JIT
	SEMI
	CONDUCTOR



### Maximum Ratings and Thermal Characteristics (T<sub>A</sub> = 25 °C unless otherwise noted)

PARAMETER	SYMBOL	LIMIT	UNITS
Maximum Repetitive Peak Reverse Voltage	Vrrm	30	V
Maximum RMS Voltage	Vrms	21	V
Maximum DC Blocking Voltage	V <sub>DC</sub>	30	V
Maximum Average Forward Current	I <sub>F(AV)</sub>	2	А
Peak Forward Surge Current : 8.3 ms Single Half Sine- Wave Superimposed On Rated Load	IFSM	28	А
Repetitive peak forward current : tp ${\leq}1sec$ , D ${\leq}0.5$ , Tamb=25 $^{o}C$	IFRM	4	A
Typical Junction Capacitance Measured at 1 MHZ And Applied $V_R = 4 V$	CJ	110	pF
Typical Thermal Resistance <sup>(Note 1)</sup>	R <sub>θJA</sub>	200	°C/W
Operating Junction Temperature Range	TJ	-55~150	°C
Storage Temperature Range	T <sub>STG</sub>	-55~150	°C



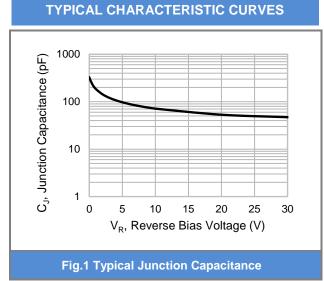
## **Electrical Characteristics** (T<sub>A</sub> = 25 °C unless otherwise noted)

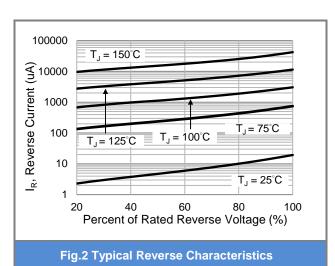
PARAMETER	SYMBOL	TEST CONDITION	MIN.	TYP.	MAX.	UNITS
Forward Voltage V <sub>F</sub>		I⊧ = 0.5 A, T」 = 25 °C	-	0.36	-	
		I <sub>F</sub> = 1 A, T <sub>J</sub> = 25 <sup>o</sup> C	-	-	0.43	
	V	I <sub>F</sub> = 2 A, T <sub>J</sub> = 25 <sup>°</sup> C	-	-	0.51	V
	VF	I <sub>F</sub> = 0.5 A, T <sub>J</sub> = 125 °C	-	0.25	-	v
		I <sub>F</sub> = 1 A, T <sub>J</sub> = 125 <sup>o</sup> C	-	0.31	-	
		$I_F = 2 \text{ A},  \text{T}_J = 125 ^{\circ}\text{C}$	-	0.4	-	
Reverse Current I <sub>R</sub>	$V_R = 10 V, T_J = 25 °C$	-	-	20		
	I <sub>R</sub>	$V_R = 30 V, T_J = 25 °C$	-	-	150	uA
	$V_R = 30 V, T_J = 125 °C$	-	11	-	mA	

NOTES :

1. Mounted on a FR4 PCB, single-sided copper, standard footprint.







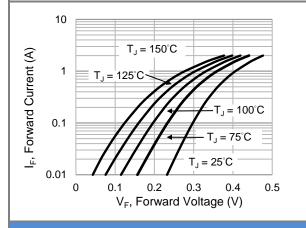


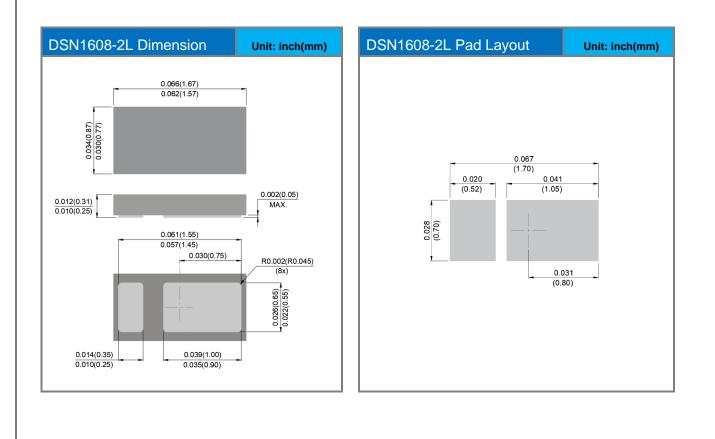
Fig.3 Typical Forward Characteristics



#### **Product and Packing Information**

Part No.	Package Type Packing Type		Marking
SS2030DSN	DSN1608-2L	10K pcs / 7" Reel	S2030

### **Packaging Information & Mounting Pad Layout**





## Disclaimer

- Reproducing and modifying information of the document is prohibited without permission from Panjit International Inc..
- Panjit International Inc. reserves the rights to make changes of the content herein the document anytime without notification. Please refer to our website for the latest document.
- Panjit International Inc. disclaims any and all liability arising out of the application or use of any product including damages incidentally and consequentially occurred.
- Panjit International Inc. does not assume any and all implied warranties, including warranties of fitness for particular purpose, non-infringement and merchantability.
- Applications shown on the herein document are examples of standard use and operation. Customers are responsible in comprehending the suitable use in particular applications. Panjit International Inc. makes no representation or warranty that such applications will be suitable for the specified use without further testing or modification.
- The products shown herein are not designed and authorized for equipments requiring high level of reliability or relating to human life and for any applications concerning life-saving or life-sustaining, such as medical instruments, transportation equipment, aerospace machinery et cetera. Customers using or selling these products for use in such applications do so at their own risk and agree to fully indemnify Panjit International Inc. for any damages resulting from such improper use or sale.
- Since Panjit uses lot number as the tracking base, please provide the lot number for tracking when complaining.