



Surface Mount Ultra Low IR Schottky Barrier Rectifier

Voltage

120 V

Current

8 A

Features


- Low leakage current
- Deal for automated placement
- Low power loss, high efficiency
- High surge current capability
- AEC-Q101 qualified
- Lead free in compliance with EU RoHS 2.0
- Green molding compound as per IEC 61249 standard

Mechanical Data

• Case: TO-277C package

• Terminals : Solderable per MIL-STD-750, Method 2026

• Approx. Weight: 0.11 grams



Maximum Ratings and Thermal Characteristics (T_A = 25 °C unless otherwise noted)

PARAMETER	SYMBOL	LIMIT	UNITS	
Maximum Recurrent Peak Reverse Voltage		V _{RRM}	120	V
Maximum RMS Voltage		V _{RMS}	84	V
Maximum DC Blocking Voltage		V _{DC}	120	V
Maximum Average Forward Rectified Current		I _{F(AV)}	8	А
Peak Forward Surge Current : 8.3 ms single half sine- wave superimposed on rated load		I _{FSM}	160	А
Typical Junction Capacitance Measured at 1 MHZ And Applied $V_R = 4 \text{ V}$		CJ	134	pF
Typical Thermal Resistance	(Note 1)	R _{θJA}	65	
	(Note 2)	Rejc	17	°C/W
	(Note 2)	R ₀ JL	20	
Operating Junction Temperature Range		TJ	-55~175	°C
Storage Temperature Range		T _{STG}	-55~175	°C





Electrical Characteristics (T_A = 25 °C unless otherwise noted)

PARAMETER	SYMBOL	TEST CONDITION	MIN.	TYP.	MAX.	UNITS
Forward Voltage	V _F	I _F = 1 A, T _J = 25 °C	-	0.65	ı	V
		I _F = 3 A, T _J = 25 °C	-	0.74	-	
		I _F = 8 A, T _J = 25 °C	-	-	0.87	
		I _F = 1 A, T _J = 125 °C	-	0.51	-	
		I _F = 3 A, T _J = 125 °C	-	0.6	-	
		I _F = 8 A, T _J = 125 °C	-	0.7	1	
Reverse Current ^(Note 3)	I _R	V _R = 96 V, T _J = 25 °C	-	24	-	nA
		V _R = 120 V, T _J = 25 °C	-	-	1	
		V _R = 120 V, T _J = 125 °C	-	-	225	uA

NOTES:

- 1. Mounted on a FR4 PCB, single-sided copper, standard footprint.
- 2. Mounted on a FR4 PCB, single-sided copper, with 100 cm² copper pad area.
- 3. Short duration pulse test used to minimize self-heating effect.

December 08,2022 MBR8H120PC-AU-REV.00 Page 2





TYPICAL CHARACTERISTIC CURVES

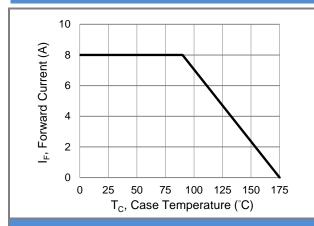


Fig.1 Forward Current Derating Curve

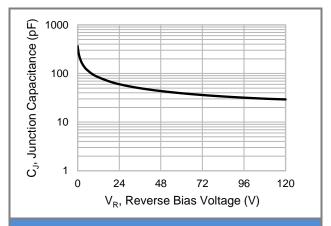


Fig.2 Typical Junction Capacitance

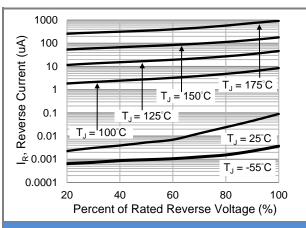


Fig.3 Typical Reverse Characteristics

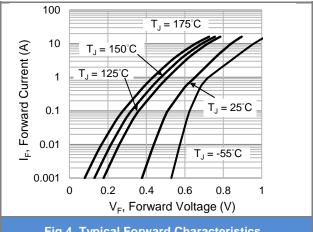


Fig.4. Typical Forward Characteristics

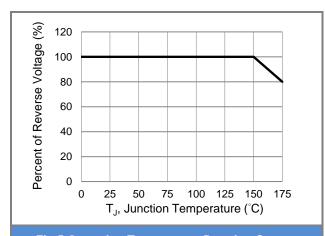


Fig.5 Operating Temperature Derating Curve

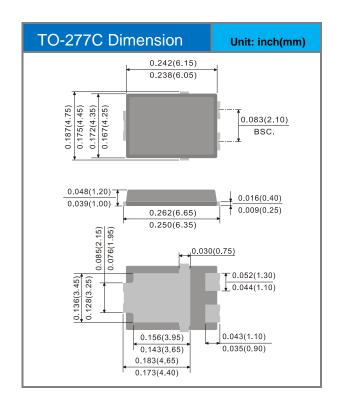


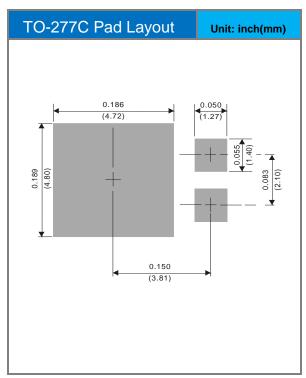


Part No. Packing Code Version

Part No.	Package Type	Packing Type	Marking	Version
MBR8H120PC-AU	TO-277C	5K / 13" reel	MBR8H120PC	Halogen free RoHS compliant

Packaging Information & Mounting Pad Layout





December 08,2022 MBR8H120PC-AU-REV.00 Page 4





Disclaimer

- Reproducing and modifying information of the document is prohibited without permission from Panjit International Inc..
- Panjit International Inc. reserves the rights to make changes of the content herein the document anytime without notification. Please refer to our website for the latest document.
- Panjit International Inc. disclaims any and all liability arising out of the application or use of any product including damages incidentally and consequentially occurred.
- Panjit International Inc. does not assume any and all implied warranties, including warranties of fitness for particular purpose, non-infringement and merchantability.
- Applications shown on the herein document are examples of standard use and operation. Customers are
 responsible in comprehending the suitable use in particular applications. Panjit International Inc. makes no
 representation or warranty that such applications will be suitable for the specified use without further testing or
 modification.
- The products shown herein are not designed and authorized for equipments relating to human life and for any applications concerning life-saving or life-sustaining, such as medical instruments, aerospace machinery et cetera. Customers using or selling these products for use in such applications do so at their own risk and agree to fully indemnify Panjit International Inc. for any damages resulting from such improper use or sale.
- Since Panjit uses lot number as the tracking base, please provide the lot number for tracking when complaining.