



Surface Mount Super Fast Recovery Rectifier

Voltage 600 V Current 3 A

Features

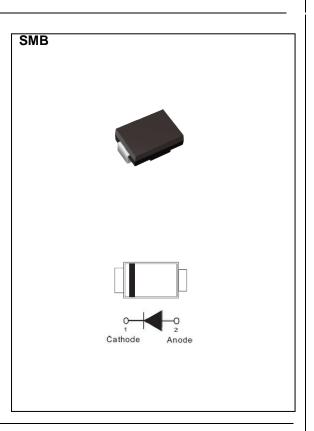
- Superfast recovery times-epitaxial construction
- Low forward voltage, high current capability
- Low leakage
- Plastic package has Underwriters Laboratory Flammability Classification 94V-O
- Lead free in compliance with EU RoHS 2.0
- Green molding compound as per IEC 61249 standard

Mechanical Data

• Case : SMB Package

• Terminals : Solderable per MIL-STD-750, Method 2026

• Approx. Weight: 0.0032 ounces, 0.092 grams



Maximum Ratings and Thermal Characteristics ($T_A = 25$ °C unless otherwise noted)

PARAMETER	SYMBOL	LIMIT	UNITS
Maximum Repetitive Peak Reverse Voltage	V _{RRM}	600	V
Maximum Rms Voltage	V _{RMS}	420	V
Maximum Dc Blocking Voltage	V _{DC}	600	٧
Maximum Average Forward Current	I _{F(AV)}	3	Α
Peak Forward Surge Current : 8.3 ms Single Half Sine- Wave Superimposed On Rated Load	I _{FSM}	100	А
Typical Junction Capacitance Measured at 1 MHZ And Applied V _R = 4 V	CJ	28	pF
Typical Thermal Resistance ^(Note 1)	R _{θJA} R _{θJC}	135 21	°C/W
Operating Junction Temperature Range	TJ	-55~175	°C
Storage Temperature Range	T _{STG}	-55~175	°C





Electrical Characteristics (T_A = 25 °C unless otherwise noted)

PARAMETER	SYMBOL	TEST CONDITION	MIN.	TYP.	MAX.	UNITS
Forward Voltage	VF	I _F = 1 A, T _J = 25 °C	-	0.92	-	. V
		I _F = 2 A, T _J = 25 °C	-	1.03	-	
		I _F = 3 A, T _J = 25 °C	-	-	1.25	
		I _F = 1 A, T _J = 125 °C	-	0.74	-	
		I _F = 2 A, T _J = 125 °C	-	0.84	-	
		I _F = 3 A, T _J = 125 °C	-	0.92	-	
Reverse Current	I _R	V _R = V _{RRM} , T _J = 25 °C	-	-	5	
		V _R = V _{RRM} , T _J = 125 °C	-	8	-	uA
Reverse Recovery Time(Note 2)	T _{RR}		-	-	50	ns

NOTES:

- 1. Mounted on a FR4 PCB, single-sided copper, standard footprint
- 2. Reverse Recovery Test Conditions: I_F=0.5A , I_R=1A Irr=0.25A





TYPICAL CHARACTERISTIC CURVES

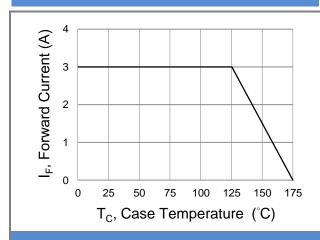


Fig.1 Forward Current Derating Curve

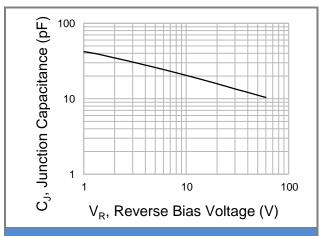


Fig.2 Typical Junction Capacitance

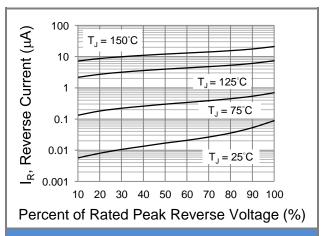


Fig.3 Typical Reverse Characteristics

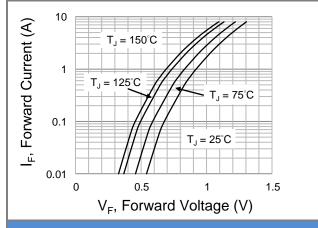


Fig.4 Typical Forward Characteristics

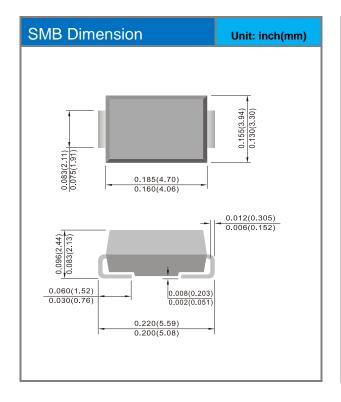


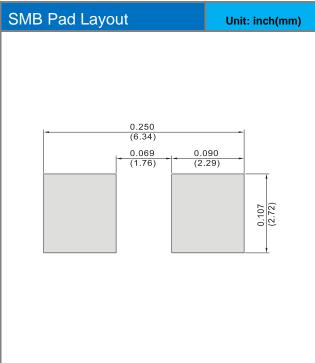


Part No. Packing Code Version

Part No. Packing Code	Package Type	Packing Type	Marking	Version
MURB3JG_R1_00001	SMB	0.8K pcs / 7" reel	MUB3JG	Halogen free

Packaging Information & Mounting Pad Layout









Disclaimer

- Reproducing and modifying information of the document is prohibited without permission from Panjit International Inc..
- Panjit International Inc. reserves the rights to make changes of the content herein the document anytime without notification. Please refer to our website for the latest document.
- Panjit International Inc. disclaims any and all liability arising out of the application or use of any product including damages incidentally and consequentially occurred.
- Panjit International Inc. does not assume any and all implied warranties, including warranties of fitness for particular purpose, non-infringement and merchantability.
- Applications shown on the herein document are examples of standard use and operation. Customers are
 responsible in comprehending the suitable use in particular applications. Panjit International Inc. makes no
 representation or warranty that such applications will be suitable for the specified use without further testing or
 modification.
- The products shown herein are not designed and authorized for equipments requiring high level of reliability or relating to human life and for any applications concerning life-saving or life-sustaining, such as medical instruments, transportation equipment, aerospace machinery et cetera. Customers using or selling these products for use in such applications do so at their own risk and agree to fully indemnify Panjit International Inc. for any damages resulting from such improper use or sale.
- Since Panjit uses lot number as the tracking base, please provide the lot number for tracking when complaining.