



NPN Low Vce(sat) Transistor

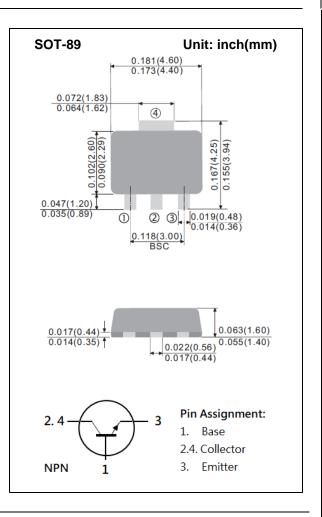
Voltage 100V Current

Features

- Silicon NPN epitaxial type
- Low Vce(sat) 0.35V(max)@Ic/Ib= 500mA / 50mA
- High collector current capability
- Excellent DC current gain characteristics
- AEC-Q101 qualified
- Lead free in compliance with EU RoHS 2.0
- Green molding compound as per IEC61249 Standard
- PNP complement: BCX53-16-AU

Mechanical Data

- Case: SOT-89 Package
- Terminals : Solderable per MIL-STD-750, Method 2026
- Approx. Weight: 0.002 ounces, 0.057 grams
- Marking: 811D



Maximum Ratings and Thermal Characteristics (T_A=25 °C unless otherwise noted)

1A

PARAMETER	SYMBOL	LIMIT	UNITS
Collector-Base Voltage	V_{CBO}	120	V
Collector-Emitter Voltage	V_{CEO}	100	V
Emitter-Base Voltage	V _{EBO}	6	V
Collector Current (DC)	I _C	1	Α
Collector Current (Pulse)	I _{CP}	3	Α
Power Dissipation	P _D	1.4	W
Junction Temperature	T_J	150	°C
Operating Junction and Storage Temperature Range	T_J, T_{STG}	-55~150	°C
Thermal Resistance from Junction to Ambient (Note)	$R_{\theta JA}$	89	°C/W

Note: Mounted on FR4 PCB at 1 inch square copper pad.





Electrical Characteristics (T_A=25 °C unless otherwise noted)

PARAMETER	SYMBOL	TEST CONDITION	MIN.	TYP.	MAX.	UNITS
OFF Characteristics						
Collector-Emitter Breakdown Voltage	BV _{CEO}	I _C = 10mA, I _B = 0A	100	-	-	V
Collector-Base Breakdown Voltage	BV _{CBO}	I _C = 0.1mA, I _E = 0A	120	-	-	V
Emitter-Base Breakdown Voltage	BV _{EBO}	I _E = 0.1mA, I _C = 0A	6	-	-	V
Collector Cutoff Current	I _{CBO}	V _{CB} = 80V, I _E = 0A	-	-	100	nA
Emitter Cutoff Current	I _{EBO}	V_{EB} = 6V, I_{C} = 0A	-	-	100	nA
ON characteristics						
DC Current Gain (Note1)	h _{FE}	V_{CE} = 2V, I_{C} = 5mA	100	-	-	-
		$V_{CE} = 2V, I_{C} = 150mA$	100	-	250	
		V_{CE} = 2V, I_{C} = 500mA	40	-	-	
Collector-Emitter Saturation Voltage (Note1)	V _{CE(SAT)}	I _C = 0.1A, I _B = 10mA	-	60	120	mV
		I_{C} = 0.5A, I_{B} = 50mA	-	150	350	
		I _C = 1A, I _B = 0.1A	-	250	500	
Base-Emitter Saturation voltage	V _{BE(SAT)}	I _C = 0.1A, I _B = 10mA	-	-	1.0	
(Note1)		I _C = 0.5A, I _B = 50mA	-	-	1.1	V
Transition Frequency	f _T	V_{CE} = 5V, I_{E} = -50mA	100	-	-	MHz
Collector Output Capacitance	Сов	V_{CB} = 10V, I_E = 0A, f =1MHz	-	-	10	pF

Note: 1. Pulse width<a>300us, Duty cycle<a>2%





TYPICAL CHARACTERISTIC CURVES

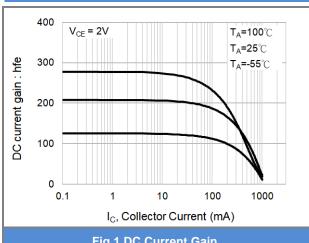


Fig.1 DC Current Gain

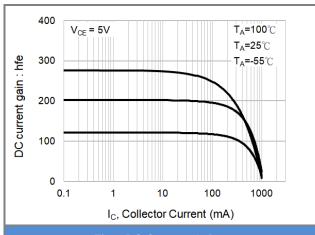


Fig.2 DC Current Gain

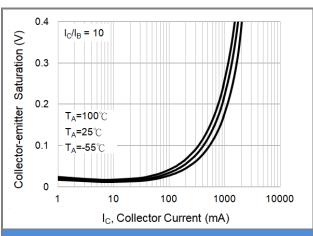


Fig.3 Collector-Emitter Saturation Voltage

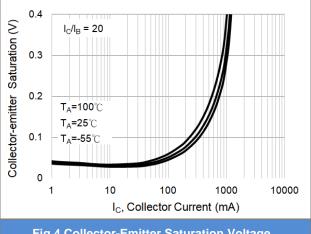
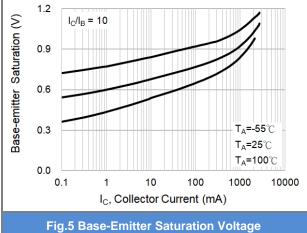


Fig.4 Collector-Emitter Saturation Voltage



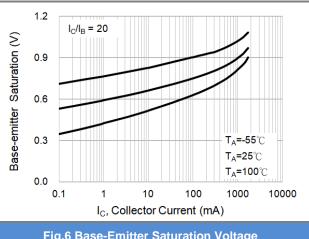


Fig.6 Base-Emitter Saturation Voltage





TYPICAL CHARACTERISTIC CURVES

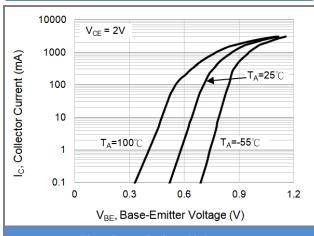
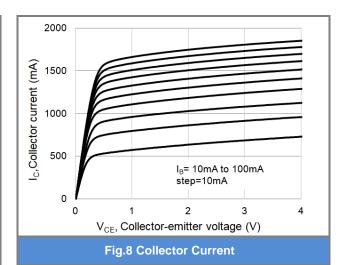
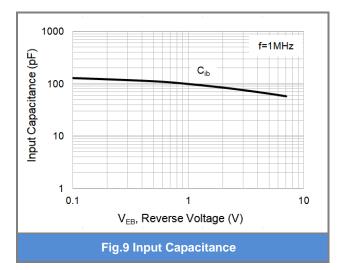
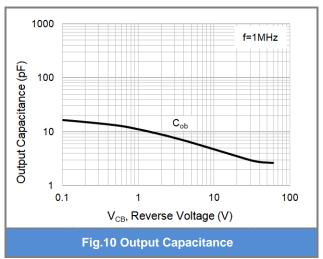
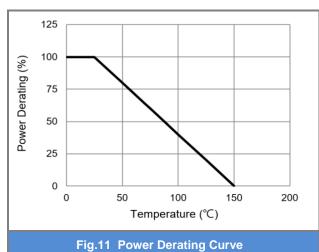


Fig.7 Base-Emitter Voltage









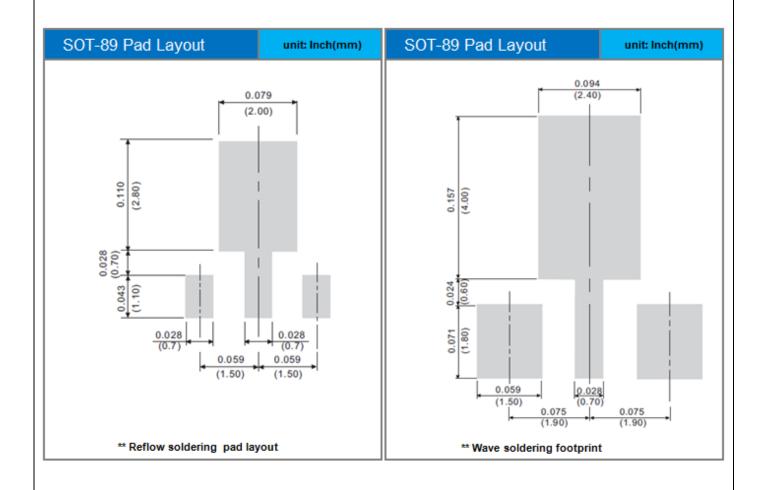




PART NO PACKING CODE VERSION

Part No Packing Code	Package Type	Packing type	Marking	Version
BCX56-16-AU_R1_000A1	SOT-89	1,000 pcs / 7" reel	811D	Halogen free

MOUNTING PAD LAYOUT







Disclaimer

- Reproducing and modifying information of the document is prohibited without permission from Panjit International Inc..
- Panjit International Inc. reserves the rights to make changes of the content herein the document anytime without notification. Please refer to our website for the latest document.
- Panjit International Inc. disclaims any and all liability arising out of the application or use of any product including damages incidentally and consequentially occurred.
- Panjit International Inc. does not assume any and all implied warranties, including warranties of fitness for particular purpose, non-infringement and merchantability.
- Applications shown on the herein document are examples of standard use and operation. Customers are
 responsible in comprehending the suitable use in particular applications. Panjit International Inc. makes no
 representation or warranty that such applications will be suitable for the specified use without further testing or
 modification.
- The products shown herein are not designed and authorized for equipments relating to human life and for any applications concerning life-saving or life-sustaining, such as medical instruments, aerospace machinery et cetera. Customers using or selling these products for use in such applications do so at their own risk and agree to fully indemnify Panjit International Inc. for any damages resulting from such improper use or sale.
- Since Panjit uses lot number as the tracking base, please provide the lot number for tracking when complaining.