



MICRO SURFACE MOUNT SCHOTTKY BRIDGE

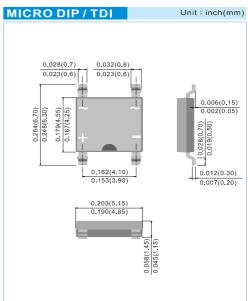
VOLTAGE 60 Volt CURRENT 2 Ampere

FEATURES

 Plastic package has Underwriters Laboratory Flammability Classification 94V-O.

Flame Retardant Epoxy Molding Compound.

- Exceeds environmental standards of MIL-S-19500/228
- · Low power loss, high efficiency.
- · Low forward voltage, high current capability
- High surge capacity.
- Super fast recovery times, high voltage.
- · Epitaxial chip construction.
- Lead free in compliance with EU RoHS 2011/65/EU directive
- Green molding compound as per IEC61249 Std. . (Halogen Free)



MECHANICAL DATA

- Case: Micro Dip Molded plastic
- Terminals: Lead solderable per MIL-STD-750, Method 2026
- · Polarity: As marked.
- Standard packaging: Any
- Weight: 0.003 ounce, 0.09 gram

ABSOLUTE MAXIMUM RATINGS (TA=25°C unless otherwise noted)

PARAMETER	SYMBOL	VALUE	UNITS
Maximum Recurrent Peak Reverse Voltage	V _{RRM}	60	V
Maximum RMS Voltage	V _{RMS}	42	V
Maximum DC Blocking Voltage	V _R	60	V
Maximum Average Forward Current	I _o	2	Α
Peak Forward Surge Current : 8.3ms single half sine-wave superimposed on rated load	I _{FSM}	50	Α
Typical Thermal Resistance, Junction to Ambient (Note 2) Junction to Case (Note 1)	R _{⊕JA} R _{⊕JL}	210 33	°C/W
Operating Junction Temperature and Storage Temperature Range	T _J ,T _{STG}	-55 to +150	°C

NOTES: 1.Semi-infinite heatsink.

2.Minimum pad for each lead on board.





ELECTRICAL CHARACTERISTICS (TA=25°C unless otherwise noted)

PARAMETER	SYMBOL	TEST CONDITIONS		MIN.	TYP.	MAX.	UNIT
Breakdown voltage	VBR	I R=150μA	Ta=25°C	60	-	-	V
Instantaneous forward voltage	VF	F=0.5A F=1A F=2A	Ta=25°C	- - -	0.43 0.50 0.63	- - 0.7	V
			Ta=125°C	- - -	0.34 0.45 0.57		V
Reverse current	l R	VR=48V	Ta=25°C	-	5	-	μΑ
		VR=60V	T _A =25°C T _A =125°C	-	- 7	50 -	μA mA
Junction capacitance	С	VR=4V,f=1MHz		-	-	140	pF

RATING AND CHARACTERISTIC CURVES

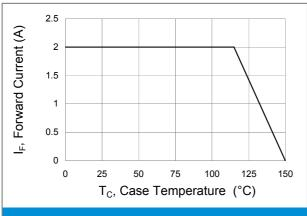


Fig.1 Forward Current Derating Curve

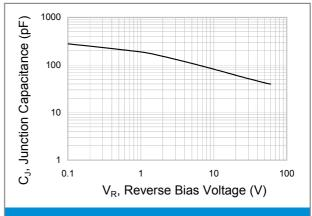
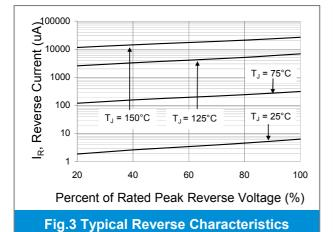
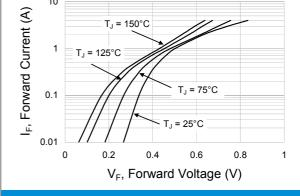


Fig.2 Typical Junction Capacitance



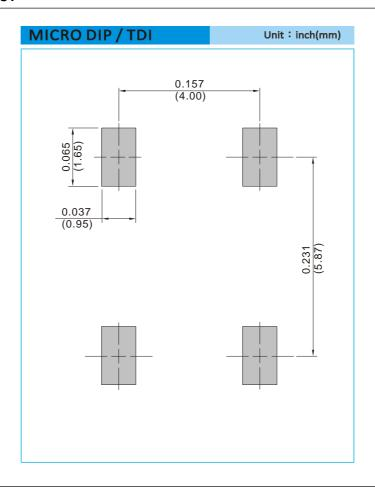








MOUNTING PAD LAYOUT



ORDER INFORMATION

• Packing information

T/R - 4K per 13" plastic Reel

T/R - 1K per 7" plastic Reel





Part No_packing code_Version

TS260S_R1_00001 TS260S_R2_00001

For example:



Packing Code XX			Version Code XXXXX			
Packing type	1 st Code	Packing size code	2 nd Code	HF or RoHS	1st Code	2 nd ~5 th Code
Tape and Ammunition Box (T/B)	Α	N/A	0	HF	0	serial number
Tape and Reel (T/R)	R	7"	1	RoHS	1	serial number
Bulk Packing (B/P)	В	13"	2			
Tube Packing (T/P)	Т	26mm	X			
Tape and Reel (Right Oriented) (TRR)	S	52mm	Y			
Tape and Reel (Left Oriented) (TRL)	L	PANASERT T/B CATHODE UP (PBCU)	U			
FORMING	F	PANASERT T/B CATHODE DOWN (PBCD)	D			





Disclaimer

- Reproducing and modifying information of the document is prohibited without permission from Panjit International Inc..
- Panjit International Inc. reserves the rights to make changes of the content herein the document anytime without notification. Please refer to our website for the latest document.
- Panjit International Inc. disclaims any and all liability arising out of the application or use of any product including damages incidentally and consequentially occurred.
- Panjit International Inc. does not assume any and all implied warranties, including warranties
 of fitness for particular purpose, non-infringement and merchantability.
- Applications shown on the herein document are examples of standard use and operation.
 Customers are responsible in comprehending the suitable use in particular applications.
 Panjit International Inc. makes no representation or warranty that such applications will be suitable for the specified use without further testing or modification.
- The products shown herein are not designed and authorized for equipments requiring high level of reliability or relating to human life and for any applications concerning life-saving or life-sustaining, such as medical instruments, transportation equipment, aerospace machinery et cetera. Customers using or selling these products for use in such applications do so at their own risk and agree to fully indemnify Panjit International Inc. for any damages resulting from such improper use or sale.
- Since Panjit uses lot number as the tracking base, please provide the lot number for tracking when complaining.