

SURFACE MOUNT RECTIFIER

Voltage

800~1000 V

Current

8 A

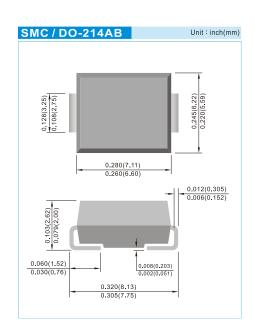
Features

- Plastic package has Underwriters Laboratory
 Flammability Classification 94V-O
- For surface mounted applications in order to optimize board space
- Easy pick and place
- Glass passivated iunction
- Lead free in compliance with EU RoHS 2.0
- Green molding compound as per IEC 61249 standard
- AEC-Q101 qualified

Mechanical Data

- Case: SMC package
- Terminals: solder plated, solderable per MIL-STD-750, Method 2026
- Weight: 0.0082 ounces, 0.233 grams
- Marking: Part number





Maximum Ratings And Electrical Characteristics (T_A=25°C unless otherwise noted)

PARAMETER		SYMBOL	S8K-AU	S8M-AU	UNIT
Maximum repetitive peak reverse voltage		Vrrm	800	1000	V
Maximum rms voltage		VRMS	560	700	V
Maximum dc blocking voltage		VR	800	1000	V
Maximum average forward rectified current		I F(AV)	8		Α
Peak forward surge current : 8.3ms single half sine- wave superimposed on rated load		IFSM	400		А
Maximum forward voltage at 8A		VF	0.985		V
Maximum dc reverse current at rated dc blocking voltage		I R	10		μΑ
Typical junction capacitance Measured at 1MHz and applied V _R =4V		ည	65		pF
Typical thermal resistance	(Note 2)	R _{θJA}	125		
	(Note 1)	R ₀ JL	10		°C/W
	(Note 1)	Rejc	(6	
Operating junction temperature range		TJ	-55 to +150		۰C
Storage temperature range		Тѕтс	-55 to	-55 to +150	

Note: 1. Mounted on a 10cm x 10cm x 0.5mm copper pad area.

2. Mounted on a FR4 PCB, single-sided copper, mini pad.



TYPICAL CHARACTERISTIC CURVES

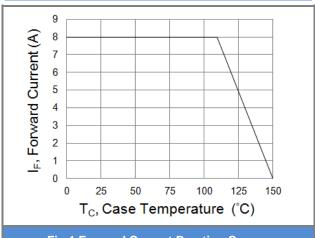


Fig.1 Forward Current Derating Curve

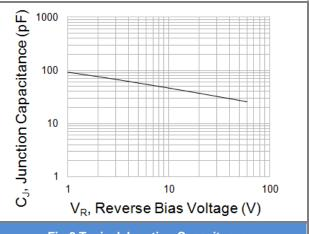


Fig.2 Typical Junction Capacitance

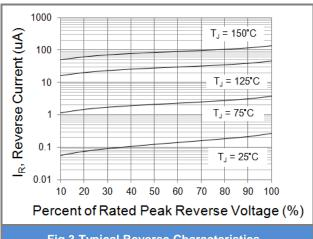


Fig.3 Typical Reverse Characteristics

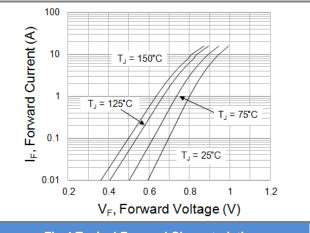
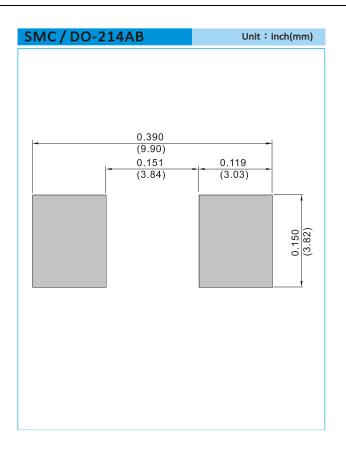


Fig.4 Typical Forward Characteristics



MOUNTING PAD LAYOUT



ORDER INFORMATION

• Packing information

T/R - 3K per 13" plastic Reel

T/R - 0.8K per 7" plastic Reel



Disclaimer

- Reproducing and modifying information of the document is prohibited without permission from Panjit International Inc..
- Panjit International Inc. reserves the rights to make changes of the content herein the document anytime without notification. Please refer to our website for the latest document.
- Panjit International Inc. disclaims any and all liability arising out of the application or use of any product including damages incidentally and consequentially occurred.
- Panjit International Inc. does not assume any and all implied warranties, including warranties of fitness for particular purpose, non-infringement and merchantability.
- Applications shown on the herein document are examples of standard use and operation. Customers are
 responsible in comprehending the suitable use in particular applications. Panjit International Inc. makes no
 representation or warranty that such applications will be suitable for the specified use without further testing or
 modification.
- The products shown herein are not designed and authorized for equipments relating to human life and for any applications concerning life-saving or life-sustaining, such as medical instruments, aerospace machinery et cetera. Customers using or selling these products for use in such applications do so at their own risk and agree to fully indemnify Panjit International Inc. for any damages resulting from such improper use or sale.
- Since Panjit uses lot number as the tracking base, please provide the lot number for tracking when complaining.