



SURFACE MOUNT SWITCHING DIODES

VOLTAGE 100 Volt POWER 200 mWatt

FEATURES

- · Fast switching speed.
- Surface mount package Ideally Suited for Automatic insertion
- · High conductance
- · Acquire quality system certificate: TS16949
- AEC-Q101 qualified
- Lead free in compliance with EU RoHS 2.0
- Green molding compound as per IEC 61249 standard

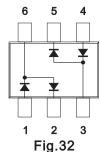
MECHANICAL DATA

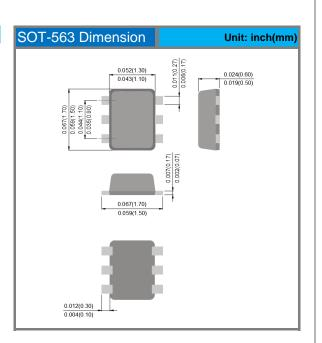
· Case: SOT-563, Plastic

• Terminals : Solderable per MIL-STD-750, Method 2026

· Approx. weight: 0.0026 grams

• Marking : TC





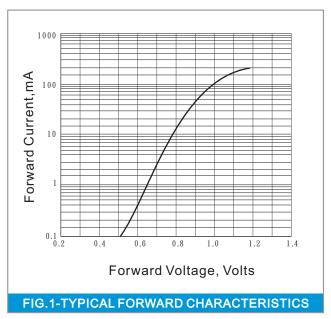
MAXIMUM RATINGS AND ELECTRICAL CHARACTERISTICS

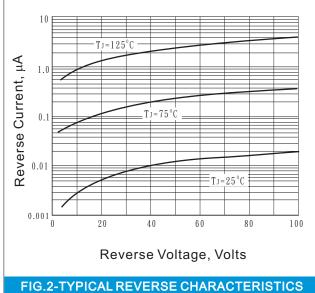
Ratings at 25°C ambient temperature unless otherwise specified. For capacitive load, derate current by 20%.

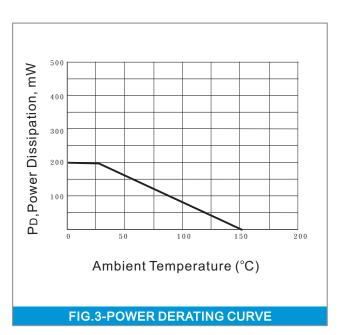
PARAMETER	SYMBOL	VALUE	UNITS
Reverse Voltage	V _R	75	V
Peak Reverse Voltage	V _{RM}	100	V
Rectified Current (Average), Half Wave Rectification With Resistive Load and f≥50Hz	I _o	150	mA
Peak Forward Surge Current, 1μs	I _{FSM}	4	Α
Power Dissipation Derate Above 25°C	P _{тот}	200	mW
Maximum Forward Voltage	V _F	0.715@I _F =0.001A 0.855@I _F =0.01A 1@I _F =0.05A 1.25@I _F =0.15A	V
Maximum DC Reverse Current at 25V 75V	I _R	0.03 2.5	μА
Maximum Junction Capacitance (0V,f=1MHz)	C _J	1.5	pF
Maximum Reverse Recovery Time	T _{RR}	4	ns
Typical Thermal Resistance	$R_{_{ heta JA}}$	625	°C/W
Junction Temperature Range	T _J	-55 to +150	°C







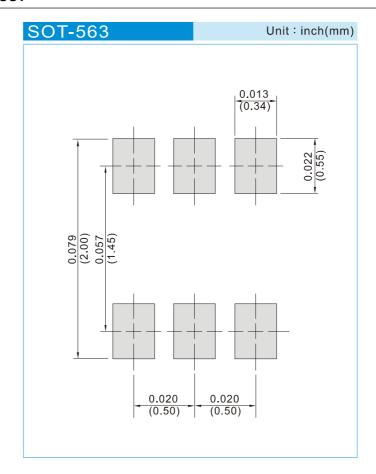








MOUNTING PAD LAYOUT



ORDER INFORMATION

· Packing information

T/R - 4K per 7" plastic Reel

T/R - 10K per 13" plastic Reel

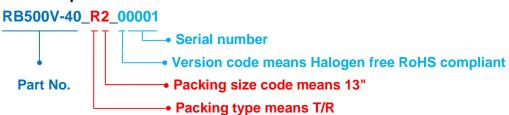




Part No._packing code_Version

BAV99STB6-AU_R1_000A1 BAV99STB6-AU_R2_000A1

For example:



Packing Code XX			Version Code X		Serial number XXXX	
Packing type	1 st Code	Packing size code	2 nd Code	HSF Level	1 st Code	2 nd ~5 th Code
Tape and Ammunition Box (T/B)	A	N/A	0	Halogen free RoHS compliant	0	serial number
Tape and Reel (T/R)	R	7"	1	RoHS compliant	1	serial number
Bulk Packing (B/P)	В	13"	2			
Tube Packing (T/P)	т	26mm	x			
Tape and Reel (Right Oriented) (TRR)	S	52mm	Y			
Tape and Reel (Left Oriented) (TRL)	L	PANASERT T/B CATHODE UP (PBCU)	U			
FORMING	F	PANASERT T/B CATHODE DOWN (PBCD)	D			





Disclaimer

- Reproducing and modifying information of the document is prohibited without permission from Panjit International Inc..
- Panjit International Inc. reserves the rights to make changes of the content herein the document anytime without notification. Please refer to our website for the latest document.
- Panjit International Inc. disclaims any and all liability arising out of the application or use of any product including damages incidentally and consequentially occurred.
- Panjit International Inc. does not assume any and all implied warranties, including warranties
 of fitness for particular purpose, non-infringement and merchantability.
- Applications shown on the herein document are examples of standard use and operation.
 Customers are responsible in comprehending the suitable use in particular applications.
 Panjit International Inc. makes no representation or warranty that such applications will be suitable for the specified use without further testing or modification.
- The products shown herein are not designed and authorized for equipments relating to human life and for any applications concerning life-saving or life-sustaining, such as medical instruments, aerospace machinery et cetera. Customers using or selling these products for use in such applications do so at their own risk and agree to fully indemnify Panjit International Inc. for any damages resulting from such improper use or sale.
- Since Panjit uses lot number as the tracking base, please provide the lot number for tracking when complaining.